Sudbury Fire Station #2 Feasibility Study



Sudbury, Massachusetts April 21, 2016





KAESTLE BOOS

ARCHITECTURE

LANDSCAPE ARCHITECTURE

INTERIOR DESIGN

STRUCTURAL ENGINEERING

TABLE OF CONTENTS

- 1. EXISTING CONDITIONS ANALYSIS
 - A. SITE
 - B. ARCHITECTURAL
 - C. SYSTEMS NARRATIVE REPORT
 - I. MECHANICAL
 - II. ELECTRICAL
 - III. PLUMBING
 - IV. FIRE PROTECTION
- 2. SPACE NEEDS
- 3. CONCEPTUAL DESIGN
 - A. SITE PLAN
 - B. FLOOR PLAN
 - C. ELEVATIONS
 - D. PERSPECTIVE
- 4. Cost
 - A. CONCEPTUAL COST ESTIMATE
 - B. OPINION OF PROBABLE COST
- 5. APPENDIX
 - A. EXISTING CONDITION PLAN
 - **B. ORIGINAL DRAWINGS**

- EXISTING CONDITIONS ANALYSIS - SITE

SITE OVERVIEW

The existing Sudbury Station #2 is on a lot that is 26,873 sf. (.62 acres) located at 540 Boston Post Road. The site and the neighboring westerly parcel are relatively flat while the east parcel slopes away from the building and the rear parcel is separated by a 4' embankment that slopes away from the site. Approximately half of the site is either paved or occupied by the fire station. The rear lot line is separated from the old Raytheon complex by a decorative metal fence.

The fire station falls in a LID 1 zone. The zoning setbacks for this parcel would normally be 125' from the street and 50' from side and rear lot lines. However, due to this being a municipal use, the project would be exempt from any zoning review.

An asphalt sidewalk about 4' wide fronts Boston Post Road. Utility poles, water lines and gas lines are all located on the north (fire station) side of the road and might have to be reconfigured for any new fire house apron configuration. A hydrant and a traffic signal are located on the road between the apron and the old Raytheon entrance. Another hydrant is located along the entrance road to the old Raytheon compound. Other site amenities include a flagpole, some temporary site signage and a trash dumpster located behind the station.

The asphalt around the fire station is spider cracked and should be replaced. The concrete aprons appear to be in good condition. There is some site drainage in the rear of the lot, though it appears that he drainage bypasses these basins and drains down the slope to the adjacent property to the north. The curb along the rear of the lot that is meant to control the drainage had deteriorated and no longer fulfills its function.



Drainage and dumpster, rear of property

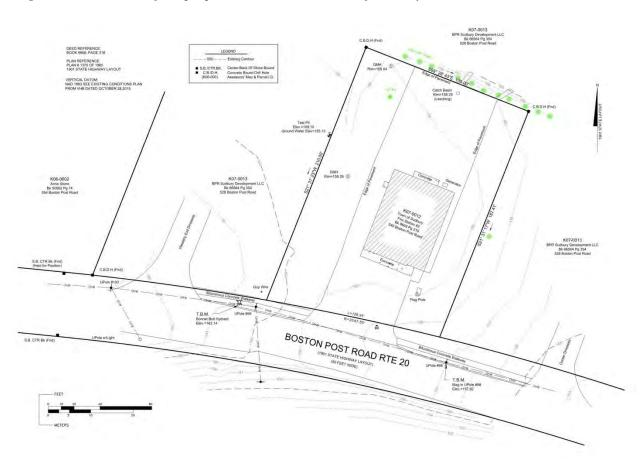
Traffic light, and utility pole

The landscape for the parcel and the western parcel is mostly lawn with three large specimen trees and a clump of arborvitaes, with some evergreen shrubs of no outstanding quality. A row of decorative ornamental trees separated the Raytheon compound from the fire station on the fire station's northern property line. The lawn area on the western parcel appears to have been irrigated though it is not clear whether the system still works.



Vegetation on the rear of the properties.

View of Old Raytheon entrance road.



Existing Conditions Site plan.

- EXISTING CONDITIONS ANALYSIS - ARCHITECTURAL

BUILDING OVERVIEW

This Architectural Existing Facilities Evaluation of the town of Sudbury's Fire Department Station #2 building includes an assessment of both the construction finishes and function of interior elements. General observations common to most areas of the facility are discussed and issues regarding individual spaces are further detailed, as necessary, in the following reports provided by consultants with expertise in Mechanical, Electric, Plumbing, and Fire Protection engineering disciplines. Also, although a review of the facility with regard to the Building Code is provided in a separate section of this Study, there are references to specific Code conditions are included in this section, as well as in sections by other engineering disciplines. Selective demolition of the exterior envelope or interior elements in these buildings was not performed; comments and issues presented in this assessment are the result of visual observation only and document research.

The current Station #2 was constructed in 1960 as new 3,300 sf new construction and consists of a one story slab on grade building; with the mechanical systems located in a mechanical room at the rear corner of the building. The building is essentially divided into two uses: fire fighter living spaces (bunk room, kitchen, dayroom...) and fire equipment related spaces (two apparatus bays, gear & hose storage, mechanics shop...).

According to original construction documents provided by the town and onsite observations, the building is constructed of double wyth masonry bearing wall (concrete masonry unit with brick veneer), with no insulation in the walls. The original roof structure was a low sloped steel frame and metal deck with tar and gravel roofing. The roof was changed to a sloped roof in 1997with the addition of prefabricated roof trusses and asphalt shingles. In the current code, this load bearing masonry construction with a steel framed roof is considered to be Type II-B (Roman numeral 2 – B) and is discussed further in the Code Analysis section of this Study.

EXTERIOR ENVELOPE

Exterior Walls

The original exterior walls are un-insulated multi-wyth masonry bearing walls – brick veneer with CMU backup. In 1997 when the sloped roof was installed, vinyl siding was added to the gable ends and the wood eves and rakes were clad in prefinished aluminum cladding.

The brick is generally in good condition with the exception of minor cracking observed in a number of locations.



The condition of the siding and trim is generally in good condition.

The gutters appear to be of the residential seamless prefinished aluminum type and appear to be in good condition. The gutters are connected to iron down spouts (which are inside the building) with prefinished residential style down spouts. It is unknown if the down spouts are tied into a storm water drainage system drywells.





Exterior Doors

The entrance doors are hollow metal with insulated glass vision panels in hollow metal frames. Doors and frames are painted and are generally in good condition. The hardware, seals and caulking all appear to be in good condition. None of the doors have been outfitted with a "crash-bars"; though most of the doors are equipped with lever handles.

The apparatus bay doors appear to be prefinished insulated metal type with one row of vision panels. The doors are starting showing wear but appear to be in fair to good condition.





Exterior Windows

The windows are aluminum replacement double/single hung units with insulated glass and insect screens, set into existing masonry openings. The windows were recently installed (within the last few years) and are in excellent condition. As no weep holes were observed, at many of the window heads, spawling mortar was observed. This is an indication that water is getting into the wall and not weeping out properly causing the steel to rust and cracking the mortar. Eventually this condition will require the removal of the brick, scrapping and repainting of the steel lintel, installation of head flashing and replacement of the brick...



Roof

As previously noted the sloped shingled roof was installed in 1997. It remains in good condition, however it is 19 years old and nearing the end of its expected life span. It was also noted the original tar and gravel roof was left in place. It should be tested to ensure there are no asbestos containing materials present.

The small flat roofed canopy roof over the main entrance is too small to protect pedestrians from falling ice and snow coming off the high roof. It should be removed and replaced with a larger canopy in order

to offer greater protection. Additionally, snow guards should be added above the entrances to protect pedestrians from sliding ice and snow.



BUILDING COMPONENTS

Interior Walls

The interior masonry walls are generally in good condition but need minor repairs and repainting. The wood paneling is dated and needs to be repainted





Interior Doors

Most interior doors and frames are painted hollow metal (36" wide). Most of the doors have been outfitted with ADA compliant lever-style handles. Most of the doors, frames and hardware are in good condition.

Ceilings Systems

There are two predominant ceiling types in the building: painted exposed steel and metal deck (apparatus bays) and 12"x12" ceiling tiles on furring (fire fighters living spaces). In general, the exposed steel could use a fresh coat of paint, while the ceiling tiles are in very good condition.





The lighting seems inadequate in general and the light fixtures are in poor condition. Refer to the electrical section of this report for more information.

Floors Finishes

The flooring materials in the building are a combination of vinyl composite tile (VCT), ceramic tile and exposed concrete. The vast majority of the finish flooring is VCT, which is utilized in the corridors, work rooms, bunk rooms, kitchen and day room. In general, the VCT is in poor condition and near the end of its useful life and needs be replaced.

Ceramic tile, located in the toilet room, appears to be in fair poor condition, showing obvious signs of wear.





The exposed concrete floor in the apparatus bays has painted stripes to help guide the apparatus. Most of the paint has worn off and needs to be repainted. It was noted that the original apparatus bay floor contained radiant heat pipes that failed and was replaced in 1997. As part of the replacement the trench drains were also replaced. It is unknown at this time where the trench drains drain.



Signage, Miscellaneous Accessories and Equipment

The room signage is nonexistent. Any addition or renovation would require the installation signage with braille to comply with ADA.

A fire extinguisher was located near the front door. Additional extinguishers should be provided.

Window treatments in the building consist of manually operated roll up blinds. All appear to be recently installed and are in very good condition.

Kitchen/Day Room

The kitchen has wood paneled walls, with vinyl composition tile flooring and acoustical tile ceiling with surface mounted lights. The wood paneling is dated, but in good condition. The VCT flooring needs to be replaced or/refinished and the ceiling is in excellent condition. The cabinets and counter tops exhibit excessive wear and should be replaced. Appliances appear to be older but are in good to fair condition. There is no exhaust hood over the stove, to vent cooking odors.





Toilet/Shower Room

The toilet/shower room is painted cmu walls, with tile flooring and acoustical tile ceiling. With the exception of the ceramic tile floor, all finishes are in very good condition.

The shower compartment is a wall mounted stainless steel unit. It is exhibiting rust at its base. There is also one toilet and two sinks in the room.

The fixtures do not meet ADA requirements. The sinks do not have insulated drain piping or approved lever style faucets handles and thus are non-complaint. The toilets do not have grab bars and or clearances. Additionally there are no separate toilet/shower facilities for male and female use.

Our recommendation would be to execute a total renovation of these spaces. The fixtures, partitions and accessories should be replaced with new.





Hazardous Materials

It is our recommendation that a comprehensive survey of hazardous materials be conducted as vinyl asbestos tile flooring was observed in the attic areas. The scope of the survey should include asbestos, lead paint, mercury and PBC's.

PROGRAM COMPONENTS

Communications Center

The communications center does not comply with NFPA 1221 which sets the design standard for emergency communications centers. This code requires two-hour fire separation from the remainder of the building, protection against civil unrest and an isolated air handling system among many other requirements. Neither an isolated air handling system nor two-hour fire separation assemblies were observed. Additionally, this room appears to be used for a variety of other programmatic functions including report preparation and multi-purpose room. These functions are not conducive to providing an appropriate environment for dispatchers to communicate with citizens in emergency circumstances.





Bunk Rooms

There is one (1) bunk room... It has painted cmu walls, acoustical tile ceiling with surface mounted lights and VCT floor tile. There are six personal lockers in the room, with an additional four located out on the apparatus bay wall. All the finishes, are in very good condition, with the exception of the VCT flooring which needs to be replaced/refinished.





Head End Room

The stations computer network head equipment is located in communications room. The space is not secured nor is it climate or dust controlled.

Apparatus Bays

The apparatus bays utilize painted cmu walls, painted exposed ceiling and exposed concrete floors. All of the finishes are in good condition. The overhead door openings are too narrow & short (10'x 12') and barely allow passage of the current apparatus. The circulation space around the apparatus is too narrow per recognized fire station facility design standards.

The apparatus doors are insulated metal clad pre-finished sectional overhead doors, and are in good condition.

The vehicle exhaust system (Plymovent) was installed within the last 10 years and is in excellent condition.

Additionally the bays house the turnout gear lockers, decontamination area, laundry, hose/supply storage and work areas. All of these spaces should be in their own spaces







Storage Facilities

There appears to be inadequate storage facilities for archival records, training materials, department equipment, and supplies.

EXISTING CONDITIONS ANALYSIS – SYSTEMS NARRATIVE REPORT



SYSTEMS NARRATIVE REPORT

DATE: March 21, 2016

RE: Sudbury Fire Sub Station – Sudbury, MA

PERFORMED BY: Geraldo Alba – Mechanical

Marc Plante – Electrical

Angel Rey Vega – Plumbing/Fire Protection

PREPARED FOR: Kaestle Boos Associates, Inc

I. MECHANICAL

1. Apparatus Bays:

• The vehicles bays will be heated by six (4) gas fired unit heaters. There will be no air conditioning in the main apparatus bay. The storage rooms, work rooms and miscellaneous spaces may be heated via electric heaters, gas infrared heaters or by heat pump units from the main variable refrigerant flow system. A CO/NO2 gas detection system shall be provided and connected to a high air flow exhaust fan and an intake air ventilator (with no heat). The system will be activated on a high level of CO/NO2. A vehicle exhaust system typical to a Plymovent system, shall be installed, or similar type exhaust fans and duct systems, to serve the various vehicles in the apparatus bays. This system should be provided and contracted by the Owner directly since it is a proprietary system and may conflict with filed sub bid regulations.

Add Alternate: The heating of the spaces will be provided by a radiant floor heating system consisting of approximately six to eight "zones" of temperature control. Two new hot water heating boilers shall be provided, each with a minimum heating capacity of 200 MBH. Pending final calculations the boilers will be selected to match the actual heating requirements of the spaces. The boilers shall be gas-fired high-efficiency condensing type to provide maximum performance at minimal operational costs. Two inline hot or floor mounted hot water pumps shall be provided to distribute the heating hot water to the various radiant heating zones.

66 Main Street | North Easton, Massachusetts 02356 | T 508.230.0260 | F 508.230.0265 | BER@BER-engineering.com

Combustion air and flue exhaust vents will be required for each of the boilers. These two components can be provided through side-wall penetrations, roof penetrations, or a combination of both.

2. Main Offices/Business/and Sleeping Areas:

- Provide a 20.0 ton Variable Refrigerant Flow (VRF) system to heat and cool the building with one outdoor concrete pad mounted condensing unit, controls, condensate piping and all required appurtenances for a complete operational system recommended by the equipment manufacturer. Refrigerant piping shall be type ACR and shall be piped to each indoor air handling unit.
- The indoor air handling units shall be ceiling concealed type with ducted supply and return. Each unit shall be provided with a condensate pump piped to the nearest janitor's sink. Install piping per code. Provide a thermostat for each air handling unit. System shall consist of approximately 8 zones.
- Provide a 1200 CFM sensible and latent type energy recovery unit to ventilate and exhaust the building. The unit shall be located on the flat section of the roof. The unit will exhaust all toilet rooms, locker rooms and storage rooms. The unit will also provide ventilation to all occupied space. The unit will have a gas fired heater to temper the air.
- Furnish and install control components for a complete operational system of all equipment. The system shall include all power, transformers, thermostats, sensors, controllers, dampers, actuators, wiring, and other accessories required for a complete installation. System shall include all hardware to operate as specified. Controls shall be provided by the Variable Refrigerant Flow (VRF) system manufacturer and shall be capable of being monitored and controlled by a desktop computer via the Web with graphics. The VRF controller shall control and monitor the energy recovery system. All other equipment listed shall be standalone type.

II. ELECTRICAL

1. Lighting:

• The majority of lighting within the Fire Station will be LED type fixtures. Within offices, 2 x 4 and/or 2 x 2 recessed LED direct/indirect fixtures will be utilized. Corridors will be specified with recessed LED downlight fixtures. Storage, Mechanical, Apparatus Bays, and Electrical Rooms will be lit via surface mounted LED type fixtures. Specialty type LED fixtures (indirect/direct, sconces) will be specified for the Day Room. LED parking lot lighting will be provided. All fixtures specified will be high efficiency type.

• To take advantage of the Utility Company Energy Savings Incentive Program, occupancy sensors will be utilized to automatically turn on/off all fixtures. All Mechanical/Electrical Rooms will utilize standard toggle switches.

2. Power:

- Power will be delivered to the site at a utilization voltage of 120/208 volts, 3 phase, 4 wire. It is estimated that the service size will be 400 amps. Metering will be in compliance with local utility company requirements. The main Electric Room will house the building power disconnect switch and all normal power panelboards.
- General purpose, 20 amp duplex receptacles will be located throughout the building in locations required by furniture and equipment placement. Power will be provided to all HVAC, all kitchen, fire-fighting and EMS equipment. Disconnect switches will be provided, where required by code, in conjunction with appropriately sized conduits and conductors.

3. Emergency Power:

• Emergency power for this building will be supplied by an on-site diesel generator. The generator will be sized as necessary to back up the entire facility. It will be housed within a weatherproof, sound attenuated enclosure with an integral skid-base mounted fuel tank. All areas/equipment will be connected to the generator including the Radio equipment, HVAC equipment, lighting throughout the building, overhead doors and all low voltage (CCTV and Security) systems. Emergency power will be distributed from a panelboard located within a separate and dedicated 2-hour rated Emergency Electric Room. Housed within this room will be the main emergency panelboards and automatic transfer switches. These switches will signal the generator to come on line in the event of the loss of normal power. Per code requirements, the generator will be functional within ten seconds of normal power loss. Life Safety and Stand-by loads will be segregated on their own dedicated transfer switches.

4. Low Voltage:

- Various low voltage systems integral to the operation and safety of the Fire Station will be furnished and installed. These systems include Fire Alarm, Closed Circuit Television (CCTV), Paging, Security and Electronic Access Systems, Telephone/Data, Community Area Television (CATV/cable) and station alerting system.
- Closed circuit TV cameras will be furnished on the exterior of the building and other required areas. All monitors associated with the CCTV System will be located within the Dispatch/Radio console and will include continuous recording at all screens.

- The Fire Alarm system will consist of initiating devices including manual pull stations, smoke/heat detectors, carbon monoxide and HVAC duct smoke detectors. Notification appliances will consist of combination horn/strobe and strobe only appliances. All devices and appliances will be located per code. The Fire Alarm system will be connected to the local fire department via a UL approved central station connection.
- Telephone and data raceways and category 6 (cat6) cabling will be provided at all outlet locations and will be terminated on rack mounted patch panel(s) located in the IT room. Additionally, a plywood backboard will be provided within the main Telephone Room. This board will serve as the interface between the building and the local service provider.
- The Security and Electronic Access System will monitor all doors and Secure areas. Door control will consist of door strikes controlled by "Card Readers" and/or "Request to Exit" equipment. Access to areas will be determined by clearance levels as programmed onto the cards. Programming shall be user-friendly, which will allow changes to be made by the Dispatch Administrator. A central computer, which records all activity, will be located within a secure area accessible by only designated individuals.
- CATV (cable) outlets will be furnished in those areas designated to receive such service. Work and equipment will be coordinated with the local cable TV provider to ensure a compatible installation.
- A Station Alerting System will be provided. The system will provide dispatch acknowledgement, bunkroom zone alerting via lights and tones, station automation and control, remote monitoring, custom alert tones by type of alert, and incident display board with count-down timer.

III. PLUMBING

1. Domestic Water:

- A new 4-inch domestic water service shall be brought into the building from the street main. The domestic water service shall consist of a water meter and 4-inch copper supply main. The new service shall be separated into two 2½-inch supply lines once inside the building. Both 2½-inch supply lines shall be protected with a reduced pressure backflow preventer. One supply line shall supply each plumbing fixture requiring domestic water. The second supply line shall supply the 2½-inch hose valves located around the Apparatus Bays.
- Hot water shall be generated by a high efficiency gas fired water heating system located in the Mechanical Room. The system shall feed each fixture that requires hot water and shall have a continuous hot water return line back to the water

heating system. A master mixing valve shall be located adjacent to the water heaters to ensure hot water temperatures are set at 120°F.

- Tempered water shall be provided off of the 120°F loop for any emergency showers required. The emergency shower and dedicated mixing valve shall be similar to Guardian.
- A reduced pressure backflow preventer will be installed within the Mechanical Room to provide non-potable make-up water to any mechanical equipment, and if necessary, metered water to the irrigation system.
- All aboveground domestic water piping shall be Type L copper tube with wrought copper fittings and 95/5 solder. All buried domestic water piping shall be Type K copper with cast brass fittings and silver solder joints. All domestic water piping shall be covered with molded fiberglass insulation with vapor barrier all service jacket and PVC fittings.

2. Sanitary System:

- A new 6-inch gravity sanitary waste line shall collect all sanitary and waste piping from plumbing fixtures within the building. The new 6-inch sanitary waste line shall be coordinated and brought to the street sanitary main as indicated in the Site Utility Plans.
- A new 6-inch gravity garage waste system shall be provided at the Apparatus Bays that will service trench/floor drains located in these areas. The 6-inch garage waste shall be piped through a Massachusetts approved gasoline, oil and sand interceptor that shall be coordinated with the Site Utility Plans.
- All buried sanitary and garage waste piping shall be service weight bell and spigot cast iron with neoprene resilient gaskets. Buried sanitary and garage waste piping through foundation wall service weight bell and spigot cast iron with lead and oakum joints. All above floor sanitary waste piping shall be cast iron with stainless steel mechanical couplings. All above floor sanitary waste piping 2-inches and smaller shall be Type DWV hard drawn seamless copper with wrought copper drainage fitting joints with 95/5 solder.

3. Vent System:

- Each plumbing fixture tied to the sanitary waste and garage waste systems shall be properly vented and piped to atmosphere. Garage venting and sanitary venting shall run independently through the roof.
- All buried sanitary vent piping shall be service weight bell and spigot cast iron with neoprene resilient gaskets. All above floor sanitary vent piping shall be cast iron with stainless steel mechanical couplings. All above floor sanitary vent

piping 2-inches and smaller shall be Type DWV hard drawn seamless copper with wrought copper drainage fitting joints with 95/5 solder.

4. Storm System:

- Storm water shall be collected by a combination of external gutters and downspouts and an internal roof drainage system. Internal storm drainage piping shall be collected and run down to a new underground storm drainage main exiting the building.
- All buried internal storm drainage piping shall be service weight bell and spigot
 cast iron with neoprene resilient gaskets. Buried internal storm drainage piping
 through foundation wall service weight bell and spigot cast iron with lead and
 oakum joints. All above floor internal storm drainage piping shall be hubless cast
 iron with stainless steel mechanical couplings.
- The 4"cast iron boots shall be provided for external downspouts and tied into onsite drainage as indicated in the Civil Drawings.

5. Natural Gas System:

• A new natural gas service shall be brought to the building. A meter shall be located on the exterior of the building. The gas system shall be piped to the new water heating system and all required HVAC and kitchen equipment. Gas system pressure shall be low pressure within the building.

6. Plumbing Fixtures and Equipment:

- New plumbing fixtures shall consist of wall mounted flush valve water closets, counter mounted and wall hung lavatories, wall hung flush valve urinals, shower enclosures, a wall mounted electric water cooler, counter mounted stainless steel sinks, floor mounted pot sinks, a combination emergency shower and eyewash, wall hydrants, hose bibbs and floor drains.
- All new flush valves and faucets shall be manual low-flow type fixtures. MAAB
 compliant, ADA compliant and barrier-free plumbing fixtures shall be installed as
 required by code

IV. FIRE PROTECTION

1. Wet Sprinkler System:

• A new 6-inch fire protection line shall be brought into the new building and run up to the Mechanical Room. A horizontal double check valve assembly and wet alarm check valve assembly shall be installed along with floor-zone control valve assemblies for each floor level. A dry system with dry alarm check valve assembly shall be installed and rise up to protect the unheated attic spaces. Dry systems will not be utilized at the apparatus or auxiliary bay. The temperature at

all spaces shall be kept to a minimum of 40°F to prevent sprinkler pipe from freezing.

- The building shall be fully sprinklered based on the current edition NFPA 13 and Massachusetts Building and Fire Codes.
- Sprinklers in common spaces with ceilings shall be quick response, chrome and recessed type. Sprinklers in common areas with no ceilings shall be quick response bronze, upright type. Mechanical areas and any other areas subject to damage shall have cages on sprinklers.
- General and attic areas shall be designed based on light hazard occupancies. Apparatus Bay, Storage and Mechanical areas shall be designed based on Ordinary Hazard Group 1 or Group 2 occupancies. Hazardous Storage and Vehicle Storage area densities shall be coordinated with NFPA 13.
- Sprinkler spacing in light hazard occupancies shall be 225 square feet per sprinkler. Sprinkler spacing in the unheated attic areas shall be 130 square feet per sprinkler. Sprinkler spacing in Ordinary Hazard occupancies shall be 130 square feet per sprinkler maximum.
- Seismic requirements shall be based on NFPA 13 and Massachusetts Building and Fire Code requirements.
- A hydrant flow test has not been performed to date. Current flow information is not available at this time. An allowance for an in-line vertical fire pump should be carried at this time. Pump shall be based on a 750 gpm, 50 psi pump system with controllers.

- SPACE NEEDS -

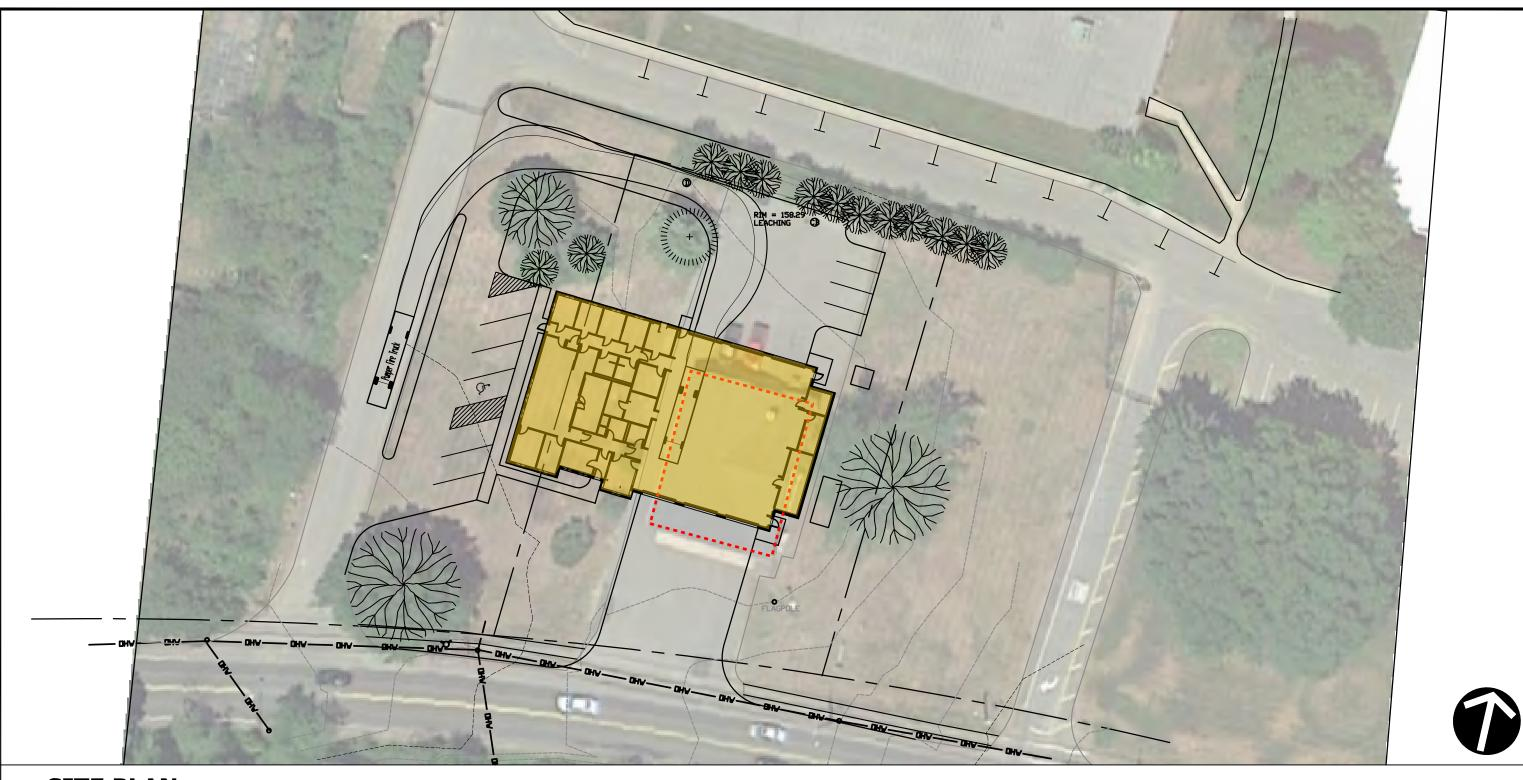


Sudbury Fire Station 2 Study Space Needs Program

April. 2016

					April, 2	2016
Area/Room Title	No.Occ.	No.Rms.	Rm. Area	Subtotal	Total	
Public Area						
Vestibule / Entry Passage	0	1	50 sf	50 sf		
First Aid	3	1	150 sf	150 sf		
Public Toilet	0	1	55 sf	55 sf		
Public Total:					255	sf
Apparatus Storage						
Apparatus Bays	0	3	1280 sf	3840 sf		
Mechanic's Work Bench	0	1	60 sf	60 sf		
Parts Storage	0	1	125 sf	125 sf		
Hose Storage	0	1	80 sf	80 sf		
Toilet	0	1	55 sf	55 sf		
Apparatus Bays Total:					4,160	sf
Firematic Support Facilities						
Bunker Gear Storage	20	1	60 sf	60 sf		
Decon / Laundry (incl. shower)	0	1	120 sf	120 sf		
EMS Supplies and Prep.	0	1	130 sf	130 sf		
EMS Storage	0	1	120 sf	120 sf		
Firematic Support Facilities Total:		· ·	120 01	120 01	430	sf
						-
Firefighters' Facilities						
Bunk Rooms	2	4	110 sf	440 sf		
Toilet / shower	0	2	70 sf	140 sf		
Day Room	0	1	380 sf	380 sf		
Kitchen	0	1	150 sf	150 sf		
Fitness	0	1	250 sf	250 sf		
Laundry Alcove	0	1	50 sf	50 sf		
Staff Facilities Total:					1,410	sf
Administrative Spaces						
Admin Office	1	1	120 sf	120 sf		
EMS Office	1	1	160 sf	160 sf		
Administrative Spaces Total:				.00 0.	280	sf
•						
Building Services						
Custodial Closet	0	1	15 sf	30 sf		
Mechanical Room	0	1	120 sf	120 sf		
Sprinkler Equipment	0	1	60 sf	80 sf		
Electrical Room	0	1	20 sf	20 sf		
Emergency Generator (outside)	0	1	300 sf			
Building Services Total:					250	sf
Total Net Program Area					6,785	
Net to Gross Adjustment					1,915	sf
-						
Total Gross Area :					8,700	sf

- CONCEPTUAL DESIGN SITE PLAN



SITE PLAN

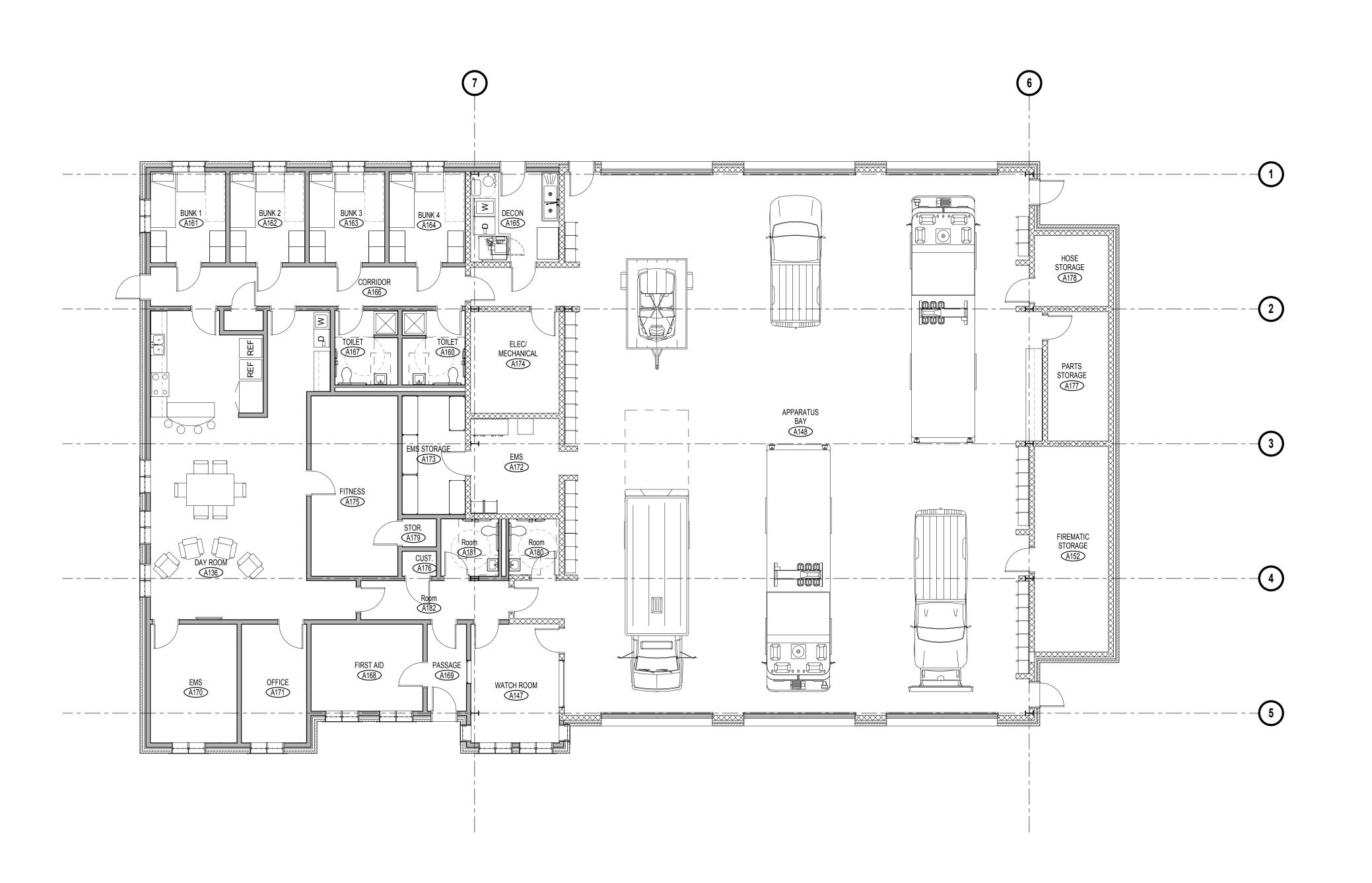
SUDBURY FIRE #2

SUDBURY, MASSACHUSETTS

FEBRUARY 23, 2016



- CONCEPTUAL DESIGN - FLOOR PLAN



KAESTLE BOOS associates, inc

416 Slater Road, P.O. Box 2590, New Britain, CT 06050-2590 Phone: 860-229-0361 Fax: 860-229-5303

325 Foxborough Boulevard, Suite 100, Foxborough, MA 02035 Phone: 508-549-9906 Fax: 508-549-9907

Email: kba@kba-architects.com Web: www.kba-architects.com

PROGRESS PRINT
2/11/2016 4:16:20 PM
NOT FOR CONSTRUCTION

ISSUE DATE DESCRIPTION

REVISIONS DESCRIPTION

FOR ALL ABBREVIATIONS, SYMBOL LEGENDS, AND GENERAL NOTES SEE SHEET R0.01

KEY PLAN

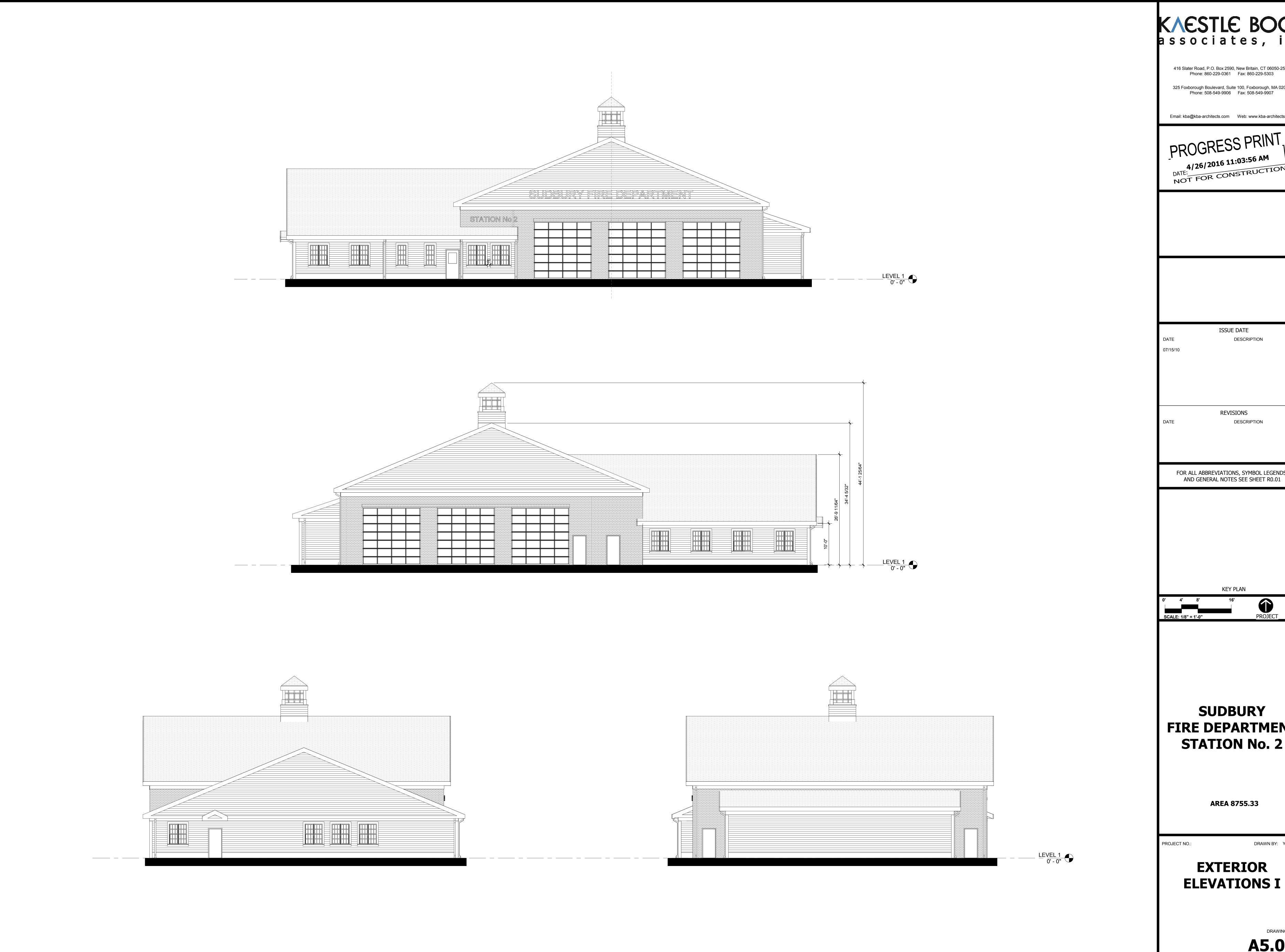
PROJECT TRUE SCALE: 1/8" = 1'-0"

SUDBURY FIRE SUB STATION

MAIN LEVEL FLOOR **PLAN**

A1.01

- CONCEPTUAL DESIGN - ELEVATIONS



KAESTLE BOOS associates, inc 416 Slater Road, P.O. Box 2590, New Britain, CT 06050-2590 Phone: 860-229-0361 Fax: 860-229-5303 325 Foxborough Boulevard, Suite 100, Foxborough, MA 02035 Phone: 508-549-9906 Fax: 508-549-9907 Email: kba@kba-architects.com Web: www.kba-architects.com PROGRESS PRINT

4/26/2016 11:03:56 AM

NOT FOR CONSTRUCTION ISSUE DATE DESCRIPTION **REVISIONS** DESCRIPTION FOR ALL ABBREVIATIONS, SYMBOL LEGENDS, AND GENERAL NOTES SEE SHEET R0.01 KEY PLAN PROJECT TRUE SCALE: 1/8" = 1'-0" **SUDBURY** FIRE DEPARTMENT STATION No. 2

AREA 8755.33

EXTERIOR

A5.01

- CONCEPTUAL DESIGN PERSPECTIVE



KAESTLE BOOS associates, inc

416 Slater Road, P.O. Box 2590, New Britain, CT 06050-2590 Phone: 860-229-0361 Fax: 860-229-5303

325 Foxborough Boulevard, Suite 100, Foxborough, MA 02035 Phone: 508-549-9906 Fax: 508-549-9907

Email: kba@kba-architects.com Web: www.kba-architects.com

PROGRESS PRINT

ISSUE DATE

DESCRIPTION

REVISIONS
E DESCRIPTION

FOR ALL ABBREVIATIONS, SYMBOL LEGENDS, AND GENERAL NOTES SEE SHEET R0.01

KEY PLAN

0' 4' 8' 16' SCALE: 1/8" = 1'-0" PROJECT TRUE

SUDBURY FIRE SUB STATION

PROJECT N

DRAWN BY: Y

PERSPECTIVE

DRAWING NO.:

- COST CONCEPTUAL COST ESTIMATE



Sudbury Fire Sub Station Sudbury, MA

March 23, 2016

Conceptual Estimate

Design Architect:

Kaestle Boos Associates, Inc. 325 Foxborough Boulevard, Suite 100 Foxborough, MA 02035 (508) 549-9906 **Cost Estimator:**

Daedalus Projects Incorporated 112 South Street Boston, MA 02111 (617) 451-2717

INTRODUCTION

Project Description:

- This project is a new fire sub station building in Sudbury, MA
- Sitework has been included.

Project Particulars:

- Progress print drawings dated February 11, 2016 from by Kaestle Boos Associates Inc.

Project Assumptions:

- The project will be built by a GC
- Our costs assume that there will be competitive bidding in all trades and sub-trades i.e. at least three bids per trade or sub-trade
- Unit rates are based on current dollars (prevailing wage rates)
- Design Contingency is an allowance for unforeseen design issues, design detail development and specification clarifications
- General Conditions and Requirements value covers Construction Manager's site office overhead and on-site supervision
- Fee markup is calculated on a percentage basis
- Escalation has been included

Construction Cost Estimate Exclusions:

- Design fees and other soft costs
- Interest expense
- Owner's project administration
- Construction of temporary facilities
- Printing and advertising
- Specialties, loose furnishings, fixtures and equipment beyond what is noted
- LEED Commissioning
- Site or existing condition surveys and investigations
- Hazardous materials survey, report and abatement



MAIN SUMMARY

				8,756 GSF
DESCRIPTION			TOTAL	COST/SF
Sitework Cost			\$496,832	\$56.74
Building Demolition			\$12,000	\$1.37
Hazardous Material Abatement			N.I.C.	
Fire Sub Station		8,756 GSF	\$2,746,358	\$313.65
Trade Cost Subtotal		8,756 GSF	\$3,255,190	\$371.77
Design Contingency	10.00%		\$325,519	\$37.18
Trade Cost Total			\$3,580,709	\$408.94
Mark-ups (on Direct Trade Costs Subtotal)				
General Conditions and Requirements	8.00%	\$3,580,709	\$286,457	\$32.72
Insurance	1.00%	\$3,867,166	\$38,672	\$4.42
Bonds	1.00%	\$3,905,837	\$39,058	\$4.46
Permit	1.50%	\$3,944,896	N.I.C.	
Fee	3.00%	\$3,944,896	\$118,347	\$13.52
Estimate Construction Cost Subtotal			\$4,063,243	\$464.05
Escalation to Fall 2016	1.50%	\$4,063,243	\$60,949	\$6.96
ECC Total, including Escalation			\$4,124,192	\$471.01



SITE DEVELOPMENT SUMMARY

Sudbury Fire Sub Station Sudbury, MA

ELEMENT	TOTAL
02 41 00 Demolition	000 470
02-EXISTING CONDITIONS TOTAL	\$20,172
02-EXISTING CONDITIONS TOTAL	\$20,172
31 10 00 Site Clearing	\$42,292
31 20 00 Earth Moving	\$18,009
31 23 19 Dewatering and Drainage	\$3,500
31 25 00 Erosion and Sedimentation Controls	\$7,910
32-EXTERIOR IMPROVEMENTS	\$71,711
32 00 00 Paving	\$102,480
32 30 00 Site Improvements	\$68,900
32 31 13 Fences and Gates	\$0
32 90 00 Plants	\$39,470
32-EXTERIOR IMPROVEMENTS	\$210,850
33 10 00 Water Distribution	\$28,100
33 30 00 Sanitary Sewerage	\$27,000
33 40 00 Storm Drainage	\$60,000
33 50 00 Gas Service	\$4,000
33 70 00 Electrical Utilities	\$75,000
33-UTILITIES	\$194,100
Site Development Subtotal	\$496,832
	i
	İ
	1
	l
	l
	İ
	1
	1
	<u> </u>



Sudbury Fire Sub Station

	SITE DEVELOPMENT DETAILS				Sudbury, MA
	ELEMENT	QUANTITY	UNIT	UNIT RATE	COST
		_			
6	02-SITEWORK				
7	00.44.00.0				
8	02 41 00 Demolition			# 40.00	#4.040
9	Saw cut existing pavement; allow	121	LF	\$10.00	\$1,210
10	R & D existing pavement	9,209	SF	\$1.00 \$4.50	\$9,209
11	R & D sidewalk	275	SF	\$1.50	\$413
12	R & D existing building foundation	124	LF	\$35.00	\$4,340
3	Miscellaneous demolition other than above	1	AL	\$5,000.00	\$5,000
4	02 41 00 Demolition Total				\$20,172
15					
16 17	31-EARTHWORK				
18	31-LAKITIWOKK				
19	31 10 00 Site Clearing				
20	Site clearing	1	ACRE	\$4,000.00	\$4,000
21	Protect existing tree	. 1	AL	\$4,250.00	\$4,250
22	Removal trees/shrubs	. 1	۸L	\$1,050.00	\$1,050
23	Construction fence; allow	791	LF	\$12.00	\$9,492
24	Double construction gate	2	EA	\$2,500.00	\$5,000
25	Temporary construction entrance	2	LS	\$7,000.00	\$14,000
26	Temp signs	1	LS	\$1,500.00	\$1,500
27	Allow for wash down/re-fueling	1,500	SF	\$2.00	\$3,000
28	31 10 00 Site Clearing Total	1,000	O.	Ψ2.00_	\$42,292
9	or to oo one orearing retain				Ψ+2,232
30	31 20 00 Earth Moving				
31	Remove & stockpile topsoil; allow	494	CY	\$9.00	\$4,442
32	Cuts and fills of Apparatus and concrete pad	32	CY	\$10.00	\$320
33	Cuts and fills of parking lot	614	CY	\$10.00	\$6,138
34	Cuts and fills of sidewalk	49	CY	\$10.00	\$485
35	Cuts and fills of paver	10	CY	\$10.00	\$96
36	Cuts and fills - site	725	CY	\$9.00	\$6,527
37	31 20 00 Earth Moving TOTAL			_	\$18,009
38	ŭ				. ,
39	31 23 19 Dewatering and Drainage				
40	Dewatering; allow	1	LS	\$3,500.00	\$3,500
41	31 23 19 Dewatering and Drainage Total				\$3,500
42					
43	31 25 00 Erosion and Sedimentation Controls				
44	Install and maintain perimeter erosion control; allow	791	LF	\$10.00	\$7,910
15	31 25 00 Erosion and Sedimentation Controls Total			_	\$7,910
46					
47					
40					

48



Sudbury Fire Sub Station

SITE DEVEL	OPMENT	DETAILS
------------	--------	----------------

Sudbury, MA QUANTITY UNIT **ELEMENT** UNIT RATE COST

		· ·			
49	32-EXTERIOR IMPROVEMENTS				
50					
51	32 00 00 Paving				
52	32 00 00 Asphalt Paving				
53	Asphalt concrete pavement -roadway and parking lot	11,049	SF	\$2.75	\$30,385
54	Patching existing pavement at street; allow	1,200	SF	\$6.00	\$7,200
55	Gravel base	450	CY	\$30.00	\$13,500
56	32 13 13 Concrete Paving				
57	Fire Apparatus - 8" reinforced concrete slab	576	SF	\$10.00	\$5,760
58	Concrete sidewalk	1,048	SF	\$6.00	\$6,288
59	Curb cut allowance	1	EA	\$380.00	\$380
60	Reinforce concrete pad allowance	140	SF	\$10.00	\$1,400
61	Generator pad			:	See Electrical
62	Transformer pad			:	See Electrical
63	Gravel base	51	CY	\$30.00	\$1,530
64	32 16 00 Curbs and Gutters				
65	Curb allowance	1,075	LF	\$28.00	\$30,100
66	32 14 00 Unit Pavers				
67	Unit pavers; allow	120 \$	SF	\$15.00	\$1,800
68	32 17 23 Pavement Markings				
69	Pavement making	56	SF	\$2.00	\$112
70	Parking stall painting allowance	10	EA	\$45.00	\$450
71	Parking stall painting; HC	1	EA	\$75.00	\$75
72	Misc. marking	1	LS	\$3,500.00	\$3,500
73	32 00 00 Paving Total				\$102,480
74					
75	32 30 00 Site Improvements				
76	Trash / Recycle Receptacles allowance	1	EA	\$1,000.00	\$1,000
77	Bike Racks allowance	1	AL	\$1,500.00	\$1,500
78	Galvanized steel bollard; allow	6	EA	\$500.00	\$3,000
79	Decorative Fire sign	1	EA	\$15,000.00	\$15,000
80	Aluminum flagpole	1	LS	\$7,500.00	\$7,500
81	Traffic sign allowance	1	LS	\$3,500.00	\$3,500
82	Benches; allow	2	EA	\$1,200.00	\$2,400
83	Misc. site improvement other than above; allow	1	LS	\$35,000.00	\$35,000
84	32 30 00 Site Improvements Total				\$68,900
85	20 24 42 Famora and Oates				
86	32 31 13 Fences and Gates				ው ር
87	No work shown in this section			_	\$0
88	32 31 13 Fences and Gates TOTAL				\$0
89	22 00 00 Planta				
90	32 90 00 Plants				

91 32 92 10 Soil Preparation for Lawn Establishment



Sudbury Fire Sub Station

SITE	DE/	/EI	ODI	/ENT	DET	VII	C
3116	DEV	\prime $ -$	UPIN		UEI	AIL	

Sudbury, MA

	ELEMENT	QUANTITY	UNIT	UNIT RATE	COST
92	Repeal topsoil	494	CY	\$9.00	\$4,442
93	Topsoil import allowance	111	CY	\$25.00	\$2,778
94	Mulch; allow	10	CY	\$40.00	\$397
95	32 92 20 Turf and Grasses				
96	Lawn allowance	19,582	SF	\$0.35	\$6,854
97	32 93 00 Plants	- ,			+ - ,
98	Planting; allow	1	LS	\$25,000.00	\$25,000
99	32 90 00 Plants TOTAL	•		<u></u>	\$39,470
100	32 30 00 Fiditis TOTAL				ψου, 41 σ
101					
102	33-UTILITIES				
103					
104	33 10 00 Water Distribution				
105	4" T, S,& G; allow	1	EA	\$3,600.00	\$3,600
106	6" T, S,& G; allow	1	EA	\$4,000.00	\$4,000
107	4" gate; allow	1	EA	\$1,400.00	\$1,400
	6" gate; allow	1	EA	\$1,200.00	\$1,200
	Hydrant & gate; allow	1	EA	\$2,500.00	\$2,500
	4" CLDI excavation and install (material, install, and excavation	50	LF	\$60.00	\$3,000
	6" CLDI excavation and install (material, install, and excavation	160	LF E	\$70.00 \$200.00	\$11,200
	6"x4" Tee; allow Thrust blocks	1	EA LS	\$1,000.00	\$200 \$1,000
113	33 10 00 Water Distribution Total	'	LO	\$1,000.00_	\$28,100
115	33 TO GO Water Distribution Total				Ψ20,100
116	33 30 00 Sanitary Sewerage				
117	Connect to existing sewer pipe	1	EA	\$2,000.00	\$2,000
118	SMH; allow	1	EA	\$4,000.00	\$4,000
119	Gas oil interceptor; allow	1	EA	\$15,000.00	\$15,000
120	6" PVC; allow	120	LF	\$50.00_	\$6,000
	33 30 00 Sanitary Sewerage Total				\$27,000
122					
	33 40 00 Storm Drainage	4	Λ.	# 00 000 00	# 00,000
	Storm drainage; allow	1	AL	\$60,000.00	
126	33 40 00 Storm Drainage Total				\$60,000
	33 50 00 Gas Service				
	New service line				By Gas Co.
	Trenching and backfill for new service line; allow	100	LF	\$40.00	\$4,000
	33 50 00 Gas Service Total		-	<u> </u>	\$4,000
131					
132	33 70 00 Electrical Utilities				
	Site electrical; allow	1	AL	\$75,000.00	\$75,000
134	33 70 00 Electrical Utilities Total			_	\$75,000



BUILDING SUMMARY

ELEMENT	TOTAL	COST/SF		
03 00 00 Cast-In-Place Concrete	\$203,551	\$23.25		
03-CONCRETE TOTAL	\$203,551	\$23.25		
	V 200,001	V 20.20		
04 01 00 Maintenance of Masonry	\$211,921	\$24.20		
04-MASONRY TOTAL	\$211,921	\$24.20		
05 10 00 Structural Steel Framing	\$228,900	\$26.14		
05 30 00 Metal Decking	\$33,190	\$3.79		
05 40 00 Cold Formed Metal Framing	\$26,753	\$3.06		
05 50 00 Metal Fabrications	\$63,240	\$7.22		
05-METALS TOTAL	\$352,082	\$40.21		
06 10 00 Rough Carpentry	\$119,595	\$13.66		
06 20 00 Finish Carpentry	\$69,344	\$7.92		
06-WOOD AND PLASTICS TOTAL	\$188,939	\$21.58		
07 10 00 Dampproofing and Waterproofing	\$37,596	\$4.29		
07 20 00 Insulation	\$35,550	\$4.06		
07 40 00 Roofing and Siding Panels	\$105,952	\$12.10		
07 46 00 Siding	\$138,539	\$15.82		
07 80 00 Firestopping & Fireproofing	\$3,065	\$0.35		
07 92 00 Joint Sealants	\$13,134	\$1.50		
07-THERMAL AND MOISTURE TOTAL	\$333,836	\$38.13		
08 10 00 Doors & Frames	\$59,025	\$6.74		
08 3 1 00 Access Doors & Panels	\$1,400	\$0.16		
08 33 23 Coiling and Overhead Doors	\$57,000	\$6.51		
08 50 00 Windows	\$22,270	\$2.54		
08 80 00 Glazing	\$5,430	\$0.62		
08-DOORS AND WINDOWS TOTAL	\$145,125	\$16.57		
09 21 00 Plaster and Gypsum Board Assemblies	\$62,073	\$7.09		
09 30 00 Tile	\$20,532	\$2.34		
09 51 00 ACT	\$13,175	\$1.50		
09 65 13 Resilient Flooring and Base	\$20,386	\$2.33		
09 68 13 Tile Carpeting	\$3,625	\$0.41		
09 67 23 Resinous Flooring	\$37,026	\$4.23		



BUILDING SUMMARY

ELEMENT	TOTAL	COCTICE
ELEWENI	TOTAL	COST/SF
09 90 00 Painting	\$35,856	\$4.10
09-FINISHES TOTAL	\$192,673	\$22.00
OST INIGITES TOTAL	Ψ132,010	VZZ.00
10 00 00 Specialties	\$41,662	\$4.76
10 28 13 Toilet Accessories	\$2,600	\$0.30
10-SPECIALTIES TOTAL	\$44,262	\$5.06
11 31 00 Residential Appliances	\$7,850	\$0.90
11-EQUIPMENT TOTAL	\$7,850	\$0.90
12 20 00 Window Treatments	\$2,358	\$0.27
12 48 13 Entrance Floor Mats	\$1,750	\$0.20
12-FURNISHINGS TOTAL	\$4,108	\$0.20
21 00 00 Fire Protection	\$54,725	\$6.25
22 00 00 Plumbing	\$140,096	\$16.00
23 00 00 HVAC	\$367,752	\$42.00
21, 22, 23 - MECHANICAL TOTAL	\$562,573	\$64.25
26 00 00 Electrical	\$437,800	\$50.00
26-ELECTRICAL TOTAL	\$437,800	\$50.00
	004.040	Φ7.04
31 00 00 Earthwork	\$61,640	\$7.04
31-EARTHWORK TOTAL	\$61,640	\$7.04
Building Subtotal	\$2,746,358	\$313.65



Sudbury Fire Sub Station Sudbury, MA 8,756 GSF

					8,756 GSF
	ELEMENT	QUANTITY	UNIT	UNIT RATE	COST
0	02 CONCRETE				
8	03-CONCRETE				
9	02 00 00 Cost in Place Constate				
10 11	03 00 00 Cast-In-Place Concrete Footings				
12	Continuous footings (2' x 1')	305	lf		
13	Concrete; material	24	CY	\$125.00	\$2,968
14	Concrete; place	24	CY	\$85.00	\$2,018
15	Reinforcement (65#/cy)	1,543	LB	\$1.10	\$1,698
16	Keyways	305	LF	\$2.00	\$611
17	Formwork	611	SF	\$8.00	\$4,884
18		V.1.	•	ψο.σσ	ψ.,σσ.
19	Spread footings; assume 6' x 6' x 2' on 24x24 grid	36	ea		
20	Concrete; material	101	CY	\$125.00	\$12,600
21	Concrete; place	101	CY	\$85.00	\$8,568
22	Reinforcement (75#/cy)	7,560	LB	\$1.10	\$8,316
23	Formwork	3,024	SF	\$10.00	\$30,240
24		•			,
25	<u>Foundations</u>				
26	Foundation walls- 4' x 12"	405	lf		
27	Concrete; material	60	CY	\$125.00	\$7,500
28	Concrete; place	60	CY	\$85.00	\$5,100
29	Reinforcement (150#/cy)	9,000	LB	\$1.10	\$9,900
30	Formwork	3,240	SF	\$12.00	\$38,880
31					
32	Slab on Grade; 4" thick	4,567	sf		
33	Concrete; material	59	CY	\$125.00	\$7,326
34	Concrete; place & finish	4,567	SF	\$2.50	\$11,418
35	WWF	4,567	SF	\$0.50	\$2,284
36					
37	Slab on Grade; 6" thick@ Apparatus Bay	4,189	sf		
38	Concrete; material	95	CY	\$125.00	\$11,879
39	Concrete; place & finish	4,189	SF	\$2.50	\$10,473
40	WWF	4,189	SF	\$0.50	\$2,095
41					
42	<u>Miscellaneous</u>				
43	Vapor barrier under slab	8,756	SF	\$0.50	\$4,378
44	Barrier one	154	CY	\$60.00	\$9,218
45	Allow for equipment pads	1	LS	\$1,500.00	\$1,500
46	Concrete accessories	1	LS	\$9,700.00	\$9,700
47	03 00 00 Cast-In-Place Concrete Total				\$203,551
48					

49



	EL EMENT	011415		LINUX DAGE	6,756 GSF
	ELEMENT	QUANTITY	UNIT	UNIT RATE	COST
50	04-MASONRY				
51					
52	04 01 00 Maintenance of Masonry				
53	Scaffolding	7,581	SF	\$3.50	\$26,534
54	Brick exterior façade	1,452	SF	\$35.00	\$50,820
55	CMU backup wall	1,897	SF	\$22.00	\$41,734
56	Interior:				
57	8" CMU wall	3,289	SF	\$22.00	\$72,358
58	Bond beam allowance	455	LF	\$45.00	\$20,475
59	04 01 00 Maintenance of Masonry Total			·	\$211,921
60	,				* =::,*=:
61					
62	05-METALS				
63					
64	05 10 00 Structural Steel Framing				
65	WF structural steel	53	TNS	\$3,400.00	\$180,200
66	WF structural steel column	13	TNS	\$3,400.00	\$44,200
67	Base plates	36	EA	\$125.00	\$4,500
68	05 10 00 Structural Steel Framing Total				\$228,900
69 70	05 30 00 Metal Decking				
71	Roof deck	9,483	SF	\$3.50	\$33,190
72	05 30 00 Metal Decking Total	3,400	Oi.	Ψο.σο	\$33,190
73					400 ,100
74	05 40 00 Cold Formed Metal Framing				
75	Light gage metal wall framing	3,567	SF	\$7.50	\$26,753
76	05 40 00 Cold Formed Metal Framing Total				\$26,753
77					
78	05 50 00 Metal Fabrications				
79	Metal framing for coiling doors	6	SET	\$1,200.00	\$7,200
80	Galv. lintel angle for coiling doors open	88	LF . –	\$140.00	\$12,348
81	Lintel angle for exterior door and window open	84	LF	\$120.00	\$10,080
82	Miscellaneous exterior metals	3,349	SF	\$3.50	\$11,722
83	Miscellaneous interior metals	8,756	SF	\$2.50	\$21,890
84 85	05 50 00 Metal Fabrications Total				\$63,240
86					
87	06-WOOD AND PLASTICS				
88	TO THE PERIOD PROPERTY OF THE PERIOD PROPERTY				
89	06 10 00 Rough Carpentry				
90	Plywood sheathing @ exterior wall	5,464	SF	\$3.50	\$19,124
	,	-,	-	,	/



					8,756 GSF
	ELEMENT	QUANTITY	UNIT	UNIT RATE	COST
91	Install doors and frames	29	EA	\$275.00	\$7,975
92	Plywood roof Sheathing	9,483	SF	\$3.50	\$33,190
93	Plywood wall sheathing	5,464	SF	\$2.50	\$13,660
94	Cupola	1	EA	\$15,000.00	\$15,000
95	Rough carpentry / blocking	8,756	SF	\$3.50	\$30,646
96	06 10 00 Rough Carpentry Total	-,	•	_	\$119,595
97	• • •				
98	06 20 00 Finish Carpentry				
99	Base cabinets w/c/top at kitchen	11	LF	\$360.00	\$3,960
100	Wall cabinet at kitchen	14	LF	\$180.00	\$2,520
101	Tall cabinet at kitchen	1	EA	\$650.00	\$650
102	Dayroom	1	EA	\$2,700.00	\$2,700
103	First Aid	1	EA	\$3,240.00	\$3,240
104	RMS storage	1	EA	\$3,500.00	\$3,500
105	EMS	1	EA	\$2,250.00	\$2,250
106	Decon	1	EA	\$1,000.00	\$1,000
107	Apparatus bay	1	EA	\$6,500.00	\$6,500
108	Storage shelf	1	AL	\$8,000.00	\$8,000
109	Miscellaneous standing and running trim	8,756	SF	\$4.00_	\$35,024
110	06 20 00 Finish Carpentry Total				\$69,344
111					
112					
113	07-THERMAL AND MOISTURE				
114					
115	07 10 00 Dampproofing and Waterproofing				
116	07 11 13 Bituminous Dampproofing	4 000	0=	# 5.50	# 0.040
117	Dampproofing to foundation walls	1,620	SF	\$5.50	\$8,910
	07 27 26 Fluid-Applied Membrane Air Barriers	F 404	0=	Ф Г ОГ	# 20.000
	Air/vapor barrier to exterior walls	5,464	SF	\$5.25 <u> </u>	\$28,686
120 121	07 10 00 Dampproofing and Waterproofing Total				\$37,596
121	07 20 00 Insulation				
123	Rigid insulation under slab on grade	8,756	SF	\$2.50	\$21,890
124	Rigid insulation at exterior walls	5,464	SF	\$2.50 \$2.50	\$21,690 \$13,660
125	07 20 00 Insulation Total	5,707	Ji	Ψ2.50	\$35,550
126	or 20 to modification rotal				ψ00,000
127	07 40 00 Roofing and Siding Panels				
128	Asphalt roofing system	9,483	SF	\$8.00	\$75,862
129	Flashing; allow	1	AL	\$6,000.00	\$6,000
130	Aluminum gutter; allow	285	LF	\$34.00	\$9,690
131	Aluminum downspout	1	AL	\$4,900.00	\$4,900
132	Snow guards	1	AL	\$5,000.00	\$ 5 ,000
132	Onow guarus	1	ΛL	ψυ,υυυ.υυ	φυ,υυυ



1		ELEMENT	QUANTITY	UNIT	UNIT RATE	COST	
\$105,952 \$105,952			407				
136 07 46 00 Siding 137 Exterior siding 4,012 SF \$30.00 \$120,360 138 Horizontal fascia 520 LF \$18.00 \$9,360 139 Trim 279 LF \$15.00 \$4,185 140 Window trim 280 LF \$12.00 \$3,360 141 Conner trim 91 LF \$14.00 \$3,363 142 O7 46 00 Siding Total Fire proof steel and deck \$138,539 \$138,539 143 Fire proof steel and deck \$9,483 SF \$2.10 N.I.C. 146 Through floor penetration firestopping \$1,56 SF \$0.35 \$3,065 148 Fire proof steel and deck \$9,483 SF \$0.35 \$3,065 149 O7 80 00 Firestopping & Fireproofing Total \$1,000 \$1,000 \$13,134 149 O7 92 00 Joint Sealants \$1,000 \$1,000 \$13,134 150 Caulking and sealants \$8,756 SF \$1,50	133	Allow for roof accessories	1	AL	\$4,500.00	\$4,500	
136 07 46 00 Siding	134	07 40 00 Roofing and Siding Panels Total				\$105,952	
137 Exterior siding 4,012 SF \$30,00 \$120,360 138 Horizontal fascia 520 LF \$18.00 \$9,360 149 Vindow trim 279 LF \$15.00 \$3,360 140 Vindow trim 280 LF \$12.00 \$3,360 141 Conner trim 91 LF \$14.00 \$1,274 142 O7 46 00 Siding Total \$1,274 \$138,539 143 Troop floor penetration firestopping \$1,274 \$138,539 145 Fire proof steel and deck 9,483 SF \$2,10 N.I.C. 146 Through floor penetration firestopping 8,756 SF \$0.35 \$3,065 148 70 80 00 Firestopping & Fireproofing Total \$1,000 \$1,000 \$1,000 149 70 792 00 Joint Sealants \$1,000 \$1,010 \$1,010 \$1,010 150 Caulking and sealants \$1,000 \$1,000 \$1,000 \$1,000 \$1,000 \$1,000 \$1,000 \$1,000 <td>135</td> <td></td> <td></td> <td></td> <td></td> <td></td>	135						
138 Horizontal fascia 520 LF \$18.00 \$9,360 139 Trim 279 LF \$15.00 \$4,185 140 Window trim 280 LF \$12.00 \$3,360 141 Conner trim 91 LF \$12.00 \$1,274 142 Or 46 00 Siding Total \$1,274 \$138,539 143 Tricough floor penetration firestopping 8,756 SF \$2.10 N.I.C. 145 Fire proof steel and deck 9,483 SF \$2.10 N.I.C. 146 Through floor penetration firestopping 8,756 SF \$0.35 \$3,065 147 70 80 00 Firestopping & Fireproofing Total \$1,000	136	07 46 00 Siding					
139 Trim 279 LF \$15.00 \$4,185 140 Window trim 280 LF \$12.00 \$3,360 141 Conner trim 91 LF \$14.00 \$13,659 142 O7 80 OS Siding Total \$138,539 \$138,539 143 Fire proof steel and deck \$1,85 \$F \$0.35 \$3,065 145 Fire proof steel and deck \$1,85 \$F \$0.35 \$3,065 146 Through floor penetration firestopping \$7,56 \$F \$0.35 \$3,065 146 Through floor penetration firestopping & Fireproofing Total \$1,065 \$1,065 \$3,065 148 70 92 00 Joint Sealants \$1,065 \$1,065 \$13,134 150 Caulking and sealants \$7,92 \$1,50 \$13,134 151 O7 92 00 Joint Sealants Total \$1,31 \$1,31 152 Exterior door and frames \$1,31 \$1,31 152 Exterior single door and frames \$2 \$2 \$3,500.00 \$21,000 153 Interior door and frames \$2 \$2 \$3,500.00 \$3,500.00 \$3,6525 161 Frames \$	137	Exterior siding	4,012	SF	\$30.00	\$120,360	
140 Window trim 280 LF \$12.00 \$3,360 141 Conner trim 91 LF \$14.00 \$1.274 142 O7 46 00 Siding Total \$138,533 \$138,533 143 Ire proof steel and deck \$1,80 \$5 \$2.10 NI.C. 145 Fire proof steel and deck \$9,483 \$F \$2.10 NI.C. 146 Through floor penetration firestopping 8,756 \$F \$0.05 \$3,065 147 77 80 00 Firestopping & Fireproofing Total \$3,065 \$13,134 \$3,065 148 79 92 00 Joint Sealants \$13,134 \$15 \$15 \$13,134 150 Calking and sealants 8,756 \$F \$1.50 \$13,134 151 79 92 00 Joint Sealants Total \$13,134 \$15 \$13,134 152 Staterior single door and frames \$1 \$2 \$1,100 155 Exterior single door and frames \$2 \$2 \$3,500.00 \$21,000 150 Interior doors fra	138	Horizontal fascia	520	LF	\$18.00	\$9,360	
141 Conner trim	139	Trim	279	LF	\$15.00	\$4,185	
142 07 46 00 Siding Total \$138,539 143 144 07 80 00 Firestopping & Fireproofing 145 Fire proof steel and deck 9,483 SF \$2.10 N.I.C. 146 Through floor penetration firestopping 8,756 SF \$0.35 \$3,065 147 07 80 00 Firestopping & Fireproofing Total \$3,065 148 07 92 00 Joint Sealants 8,756 SF \$1.50 \$13,134 150 Caulking and sealants 8,756 SF \$1.50 \$13,134 151 07 92 00 Joint Sealants Total \$13,134 151 07 92 00 Joint Sealants Total \$13,134 152 SEALON SEALON WINDOWS \$13,134 151 152 SEALON SEA	140	Window trim	280	LF	\$12.00	\$3,360	
142 07 46 00 Siding Total	141	Conner trim	91	LF	\$14.00	\$1,274	
144 07 80 00 Firestopping & Fireproofing 9,483 SF \$2.10 N.I.C. 145 Fire proof steel and deck 9,483 SF \$0.35 \$3,065 146 Through floor penetration firestopping 8,756 SF \$0.35 \$3,065 148 Through floor penetration firestopping & Fireproofing Total \$3,065 \$1.30 \$3,065 148 OP 20 Joint Sealants \$1.31	142				_	\$138,539	
145 Fire proof steel and deck 9,483 SF \$2.10 N.I.C. 146 Through floor penetration firestopping & Fireproofing Total 8,756 SF \$0.35 \$3,065 147 07 80 00 Firestopping & Fireproofing Total \$3,065 \$148 \$3,065 148 07 92 00 Joint Sealants \$150 \$150 \$13,134 150 Caulking and sealants 8,756 SF \$1.50 \$13,134 151 O7 92 00 Joint Sealants Total \$150 \$13,134 \$151 \$150 \$13,134 \$151 \$	143	-					
146 Through floor penetration firestopping & Fireproofing Total \$3,065 \$\$3,065 147 07 80 00 Firestopping & Fireproofing Total \$3,065 148 \$3,065 \$\$\$ \$3,065 149 07 92 00 Joint Sealants \$\$\$\$ \$\$\$\$\$ \$\$\$\$\$\$\$\$\$ \$\$\$\$\$\$\$\$\$\$\$\$\$\$\$\$\$ \$	144	07 80 00 Firestopping & Fireproofing					
147 07 80 00 Firestopping & Fireproofing Total \$3,065 \$148 \$07 92 00 Joint Sealants \$8,756 \$F \$1.50 \$13,134 \$150 \$13,134 \$151 \$07 92 00 Joint Sealants Total \$13,134 \$152 \$153 \$154 \$155 \$15	145	Fire proof steel and deck	9,483	SF	\$2.10	N.I.C.	
148 149 07 92 00 Joint Sealants 8,756 SF \$1.50 \$13,134 150 07 92 00 Joint Sealants Total \$13,134 151 07 92 00 Joint Sealants Total \$13,134 152 153 154 08-DOORS AND WINDOWS 155 Exterior door and frames: 157 Exterior single door and frames: 158 Exterior single doors and frames: 160 Interior door and frames: 161 Interior single doors 29 EA \$350.00 \$10,150 161 Frames 29 EA \$350.00 \$6,525 162 Interior door frame 29 EA \$250.00 \$6,525 163 Hardware sets 29 EA \$250.00 \$2,500 164 Premium for power operation 1 EA \$2,500.00 \$59,025 165 08 31 00 Access Doors & Panels 4 EA \$350.00 \$1,400 166 Access doors 4 EA \$350.00 \$1,400 167 08 33 23 Colling and Overhead Doors <td< td=""><td>146</td><td>Through floor penetration firestopping</td><td>8,756</td><td>SF</td><td>\$0.35</td><td>\$3,065</td></td<>	146	Through floor penetration firestopping	8,756	SF	\$0.35	\$3,065	
149 07 92 00 Joint Sealants 8,756 SF \$1.50 \$13,134 150 Caulking and sealants 8,756 SF \$1.50 \$13,134 151 07 92 00 Joint Sealants Total \$13,134 152 ST \$13,134 153 B-DOORS AND WINDOWS \$150 155 B-DOORS AND WINDOWS \$150 155 Exterior door and frames \$150 156 BATOON Tames: \$21,000 159 Interior door and frames: \$29 EA \$350.00 \$10,150 161 Frames \$29 EA \$350.00 \$6,525 162 Interior doors frame \$29 EA \$225.00 \$6,525 163 Hardware sets \$29 EA \$650.00 \$18,850 164 Premium for power operation \$1 EA \$2,500.00 \$2,500 165 08 31 00 Access Doors & Panels \$4 EA \$350.00 \$1,400 166 Access doors \$4 EA \$350.00 \$1,400 167 08 31 00 Access Doors & Panels To	147	07 80 00 Firestopping & Fireproofing Total			_	\$3,065	
150 Caulking and sealants 8,756 SF \$1.50 \$13,134 151 07 92 00 Joint Sealants Total \$13,134 152 153 8-DOORS AND WINDOWS \$13,134 154 08-DOORS AND WINDOWS \$150 \$150 155 156 08 10 00 Doors & Frames \$150 \$150 157 Exterior door and frames: \$150 \$150 158 Exterior single door and frames: \$150 \$150 160 Interior door and frames: \$29 \$24 \$350.00 \$10,150 161 Frames \$29 \$24 \$350.00 \$10,150 162 Interior doors frame \$29 \$24 \$225.00 \$6,525 163 Hardware sets \$29 \$24 \$250.00 \$18,850 164 Premium for power operation \$1 \$24 \$250.00 \$2,500 165 08 10 00 Doors & Frames Total \$59,025 \$59,025 166 Access Doors & Panels \$4 \$2 \$350.00 \$1,400 167 08 31 00 Access Doors & Panels Total \$1,400 \$1,400 \$1,400 170 171 172 173 Access Doors & Panels Total \$1,400 \$1,400 \$1,400 \$1,400 \$1,400 \$1,400 </td <td>148</td> <td></td> <td></td> <td></td> <td></td> <td></td>	148						
\$13,134 \$152 \$153 \$154 \$155 \$155 \$156 \$08 10 00 Doors & Frames \$157 \$156 \$157 \$157 \$158 \$157 \$158 \$157 \$158 \$157 \$158	149	07 92 00 Joint Sealants					
152 153 154 08-DOORS AND WINDOWS 155 156 08 10 00 Doors & Frames 157 Exterior door and frames: 158 Exterior single door and frames: 159 Interior door and frames: 160 Interior single doors 29 EA \$350.00 \$10,150 161 Frames 162 Interior doors frame 29 EA \$225.00 \$6,525 163 Hardware sets 29 EA \$650.00 \$18,850 164 Premium for power operation 1 EA \$2,500.00 \$2,500 165 08 10 00 Doors & Frames Total \$59,025 166 \$3 1 00 Access Doors & Panels 167 08 31 00 Access Doors & Panels Total \$1,400 170 08 33 23 Coiling and Overhead Doors \$1,400 171 08 33 23 Coiling and Overhead Doors \$57,000 172 13'-4" x 14'-0"; Apparatus bay 6 EA \$9,500.00 \$57,000	150	Caulking and sealants	8,756	SF	\$1.50 <u> </u>	\$13,134	
153 08-DOORS AND WINDOWS 155 156 OB 10 00 Doors & Frames 157 Exterior door and frames: 158 Exterior single door and frames: 159 Interior door and frames: 160 Interior single doors 29 EA \$350.00 \$10,150 161 Frames 29 EA \$225.00 \$6,525 163 Hardware sets 29 EA \$650.00 \$18,850 164 Premium for power operation 1 EA \$2,500.00 \$25,002 165 OB 10 00 Doors & Frames Total \$59,025 166 Interior single doors 4 EA \$350.00 \$1,400 167 OB 31 00 Access Doors & Panels 4 EA \$350.00 \$1,400 168 Access doors 4 EA \$350.00 \$1,400 170 OB 33 23 Coiling and Overhead Doors \$1,400 171 08 33 23 Coiling and Overhead Doors \$57,000 172 13'-4" x 14'-0"; Apparatus bay 6 EA \$9,500.00 \$57,000	151	07 92 00 Joint Sealants Total				\$13,134	
154 08-DOORS AND WINDOWS 155 156 08 10 00 Doors & Frames 157 Exterior door and frames:	152						
155 156 08 10 00 Doors & Frames 157 Exterior door and frames: 158 Exterior single door and frames: 160 Interior single doors 29 EA \$350.00 \$10,150 161 Frames 162 Interior doors frame 29 EA \$225.00 \$25.50 163 Hardware sets 29 EA \$25.00.00 \$18,850 164 Premium for power operation 1 EA \$2,500.00 \$25,000 <th colspa<="" td=""><td>153</td><td></td><td></td><td></td><td></td><td></td></th>	<td>153</td> <td></td> <td></td> <td></td> <td></td> <td></td>	153					
156 08 10 00 Doors & Frames 157 Exterior door and frames: 158 Exterior single door and frame 6 EA \$3,500.00 \$21,000 159 Interior door and frames: 29 EA \$350.00 \$10,150 160 Interior single doors 29 EA \$350.00 \$10,150 161 Frames 29 EA \$225.00 \$6,525 162 Interior doors frame 29 EA \$650.00 \$18,850 163 Hardware sets 29 EA \$650.00 \$18,850 164 Premium for power operation 1 EA \$2,500.00 \$2,500 165 08 10 00 Doors & Frames Total \$59,025 166 \$31 00 Access Doors & Panels \$1,400 169 08 31 00 Access Doors & Panels Total \$1,400 170 \$33 23 Coiling and Overhead Doors \$1,400 171 108 33 23 Coiling and Overhead Doors \$57,000 172 13'-4" x 14'-0"; Apparatus bay 6 EA \$9,500.00 \$57,000		08-DOORS AND WINDOWS					
Exterior door and frames: 158 Exterior single door and frame 6 EA \$3,500.00 \$21,000 159 Interior door and frames: 160 Interior single doors 29 EA \$350.00 \$10,150 161 Frames 162 Interior doors frame 29 EA \$225.00 \$6,525 163 Hardware sets 29 EA \$650.00 \$18,850 164 Premium for power operation 1 EA \$2,500.00 \$2,500 165 08 10 00 Doors & Frames Total \$59,025 166 Access doors 4 EA \$350.00 \$1,400 169 08 31 00 Access Doors & Panels Total \$1,400 170 171 08 33 23 Coiling and Overhead Doors \$57,000 171 13'-4" x 14'-0"; Apparatus bay 6 EA \$9,500.00 \$57,000							
158 Exterior single door and frame 6 EA \$3,500.00 \$21,000 159 Interior door and frames: Interior doors and frames: 160 Interior single doors 29 EA \$350.00 \$10,150 161 Frames 29 EA \$225.00 \$6,525 163 Hardware sets 29 EA \$650.00 \$18,850 164 Premium for power operation 1 EA \$2,500.00 \$2,500 165 08 10 00 Doors & Frames Total \$59,025 166 Access doors 4 EA \$350.00 \$1,400 169 08 3 1 00 Access Doors & Panels Total \$1,400 170 8 33 23 Coiling and Overhead Doors \$57,000 171 13'-4" x 14'-0"; Apparatus bay 6 EA \$9,500.00 \$57,000							
Interior door and frames: 160 Interior single doors 29 EA \$350.00 \$10,150 161 Frames EA \$350.00 \$10,150 162 Interior doors frame 29 EA \$225.00 \$6,525 163 Hardware sets 29 EA \$650.00 \$18,850 164 Premium for power operation 1 EA \$2,500.00 \$2,500 165 08 10 00 Doors & Frames Total \$59,025 166 4 EA \$350.00 \$1,400 169 08 3 1 00 Access Doors & Panels Total \$1,400 170 8 33 23 Coiling and Overhead Doors \$57,000 171 08 33 23 Coiling and Overhead Doors 172 13'-4" x 14'-0"; Apparatus bay 6 EA \$9,500.00 \$57,000			_		A 0 T 00 00	A 04.000	
160 Interior single doors 29 EA \$350.00 \$10,150 161 Frames 29 EA \$225.00 \$6,525 162 Interior doors frame 29 EA \$25.00 \$18,850 163 Hardware sets 29 EA \$650.00 \$18,850 164 Premium for power operation 1 EA \$2,500.00 \$2,500 165 08 10 00 Doors & Frames Total \$59,025 166 167 08 3 1 00 Access Doors & Panels 4 EA \$350.00 \$1,400 169 08 3 1 00 Access Doors & Panels Total \$1,400 170 171 08 33 23 Coiling and Overhead Doors \$17,400 \$57,000 171 172 13'-4" x 14'-0"; Apparatus bay 6 EA \$9,500.00 \$57,000		<u> </u>	6	EA	\$3,500.00	\$21,000	
161 Frames Frames 162 Interior doors frame 29 EA \$225.00 \$6,525 163 Hardware sets 29 EA \$650.00 \$18,850 164 Premium for power operation 1 EA \$2,500.00 \$2,500 165 08 10 00 Doors & Frames Total \$59,025 166 4 EA \$350.00 \$1,400 169 08 3 1 00 Access Doors & Panels Total \$1,400 170 \$171 08 33 23 Coiling and Overhead Doors \$57,000 172 13'-4" x 14'-0"; Apparatus bay 6 EA \$9,500.00 \$57,000			00	- ^	# 250.00	# 40.4 5 0	
162 Interior doors frame 29 EA \$225.00 \$6,525 163 Hardware sets 29 EA \$650.00 \$18,850 164 Premium for power operation 1 EA \$2,500.00 \$2,500 165 08 10 00 Doors & Frames Total \$59,025 166 167 08 3 1 00 Access Doors & Panels 4 EA \$350.00 \$1,400 169 08 3 1 00 Access Doors & Panels Total \$1,400 170 171 08 33 23 Coiling and Overhead Doors \$1,400 \$57,000 172 13'-4" x 14'-0"; Apparatus bay 6 EA \$9,500.00 \$57,000			29	EA	\$350.00	\$10,150	
163 Hardware sets 29 EA \$650.00 \$18,850 164 Premium for power operation 1 EA \$2,500.00 \$2,500 165 08 10 00 Doors & Frames Total \$59,025 166 \$59,025 167 08 3 1 00 Access Doors & Panels 4 EA \$350.00 \$1,400 169 08 3 1 00 Access Doors & Panels Total \$1,400 170 \$171 08 33 23 Coiling and Overhead Doors \$172 13'-4" x 14'-0"; Apparatus bay 6 EA \$9,500.00 \$57,000			20	ΕΛ	¢225.00	¢ 6 525	
164 Premium for power operation 1 EA \$2,500.00 \$2,500 165 08 10 00 Doors & Frames Total \$59,025 166 167 08 3 1 00 Access Doors & Panels 4 EA \$350.00 \$1,400 169 08 3 1 00 Access Doors & Panels Total \$1,400 170 171 08 33 23 Coiling and Overhead Doors \$1,400 \$57,000 172 13'-4" x 14'-0"; Apparatus bay 6 EA \$9,500.00 \$57,000							
\$59,025 166 167 08 3 1 00 Access Doors & Panels 168 Access doors							
166 167 08 3 1 00 Access Doors & Panels 168 Access doors 4 EA \$350.00 \$1,400 169 08 3 1 00 Access Doors & Panels Total \$1,400 170 \$171 08 33 23 Coiling and Overhead Doors 172 13'-4" x 14'-0"; Apparatus bay 6 EA \$9,500.00 \$57,000		·	•	LA	Ψ2,300.00		
167 08 3 1 00 Access Doors & Panels 168 Access doors 4 EA \$350.00 \$1,400 169 08 3 1 00 Access Doors & Panels Total \$1,400 170 171 08 33 23 Coiling and Overhead Doors 172 13'-4" x 14'-0"; Apparatus bay 6 EA \$9,500.00 \$57,000		00 10 00 Doors & Frames Total				Ψ39,023	
168 Access doors 4 EA \$350.00 \$1,400 169 08 3 1 00 Access Doors & Panels Total \$1,400 170 171 08 33 23 Coiling and Overhead Doors 57,000 172 13'-4" x 14'-0"; Apparatus bay 6 EA \$9,500.00 \$57,000		08 3 1 00 Access Doors & Panels					
169 08 3 1 00 Access Doors & Panels Total \$1,400 170 171 08 33 23 Coiling and Overhead Doors 6 EA \$9,500.00 172 13'-4" x 14'-0"; Apparatus bay 6 EA \$9,500.00			4	FΑ	\$350.00	\$1,400	
170 171			•	_/ \			
171 08 33 23 Coiling and Overhead Doors 172 13'-4" x 14'-0"; Apparatus bay 6 EA \$9,500.00 \$57,000						Ţ.,. 	
172 13'-4" x 14'-0"; Apparatus bay 6 EA \$9,500.00 \$57,000		08 33 23 Coiling and Overhead Doors					
		_	6	ΕA	\$9,500.00	\$57,000	
		08 33 23 Coiling and Overhead DoorsTotal				\$57,000	



	ELEMENT	QUANTITY	UNIT	UNIT RATE	COST
				-	
174					
175	08 50 00 Windows				
176	Windows	262	SF	\$85.00	\$22,270
177	08 50 00 WindowsTotal				\$22,270
178					
179	08 80 00 Glazing				
180	Interior windows	41	SF	\$60.00	\$2,430
181	Glazing at fitness	1	AL	\$2,100.00	\$2,100
182	Door glazing	1	AL	\$900.00	\$900
183	08 80 00 Glazing Total				\$5,430
184					
185		_			
186	09-FINISHES				
187					
188	09 21 00 Plaster and Gypsum Board Assemblies				
189	Interior of exterior walls	3,567	SF	\$3.50	\$12,485
190	Standard partition w/ sound insulation; 3-5/8" Metal stud	3,240	SF	\$9.50	\$30,780
191	Standard partition w/out sound insulation; 3-5/8" Metal stud	250	SF	\$8.50	\$2,125
192	Plumbing chase partition	240	SF	\$10.50	\$2,520
193	Allow for soffits	1	AL	\$3,500.00	\$3,500
194	GWB ceiling at bedroom	725	SF	\$11.00	\$7,975
195	GWB ceiling at bathroom	224	SF	\$12.00 <u> </u>	\$2,688
196	09 21 00 Plaster and Gypsum Board Assemblies Total				\$62,073
197					
198	09 30 00 Tile				
199	Porcelain tile flooring @ Kitchen	175	SF	\$25.00	\$4,375
200	Porcelain tile base @ Kitchen	46	LF	\$15.00	\$690
201	Ceramic floor tile at bathroom	224	SF	\$18.00	\$4,032
202	Ceramic wall tile	509	SF	\$18.00	\$9,153
203	Ceramic base	113	LF	\$14.00	\$1,582
204	Granite thresholds	4	EA	\$175.00	\$700
205	09 30 00 Tile Total				\$20,532
206					
207	09 51 00 ACT				
208	Acoustical ceiling tile; allow	2,635	SF	\$5.00	\$13,175
209	09 51 00 ACT Total				\$13,175
210					
211	09 65 13 Resilient Flooring and Base				
212	Athletic flooring @ fitness	248	SF	\$15.00	\$3,720
213	Rubber tile @ corridors, first aid, day room and EMS	1,604	SF	\$6.50	\$10,426
214	VCT @ stor. rooms	608	SF	\$5.00	\$3,040
215	Rubber base	1	AL	\$3,200.00	\$3,200



3 Resilient Flooring and Base Total 3 Tile Carpeting at bedroom and office 3 Tile Carpeting Total 3 Resinous Flooring resinous flooring system at apparatus bay 3 Resinous Flooring Total 0 Painting concrete floor @ at Ele/ Mechanical	725 4,114	SF	\$5.00	\$20,386 \$3,625 \$3,625
3 Tile Carpeting at bedroom and office 3 Tile Carpeting Total 3 Resinous Flooring resinous flooring system at apparatus bay 3 Resinous Flooring Total 0 Painting concrete floor @ at Ele/ Mechanical alls				\$3,625
at bedroom and office 3 Tile Carpeting Total 3 Resinous Flooring resinous flooring system at apparatus bay 3 Resinous Flooring Total 0 Painting concrete floor @ at Ele/ Mechanical alls				
at bedroom and office 3 Tile Carpeting Total 3 Resinous Flooring resinous flooring system at apparatus bay 3 Resinous Flooring Total 0 Painting concrete floor @ at Ele/ Mechanical alls				
3 Tile Carpeting Total 3 Resinous Flooring resinous flooring system at apparatus bay 3 Resinous Flooring Total 0 Painting concrete floor @ at Ele/ Mechanical alls				
3 Resinous Flooring resinous flooring system at apparatus bay 3 Resinous Flooring Total 0 Painting concrete floor @ at Ele/ Mechanical alls	4,114	SF	\$0.00	¥3,325
resinous flooring system at apparatus bay 3 Resinous Flooring Total 0 Painting concrete floor @ at Ele/ Mechanical alls	4,114	SF	ድር ርር	
resinous flooring system at apparatus bay 3 Resinous Flooring Total 0 Painting concrete floor @ at Ele/ Mechanical alls	4,114	SF	የ በ በበ	
3 Resinous Flooring Total O Painting concrete floor @ at Ele/ Mechanical alls	,		\$9.00	\$37,026
O Painting concrete floor @ at Ele/ Mechanical alls			· <u>-</u>	\$37,026
concrete floor @ at Ele/ Mechanical alls				. ,
concrete floor @ at Ele/ Mechanical alls				
	146	SF	\$2.00	\$292
	6,341	SF	\$1.00	\$6,341
alls	7,204	SF	\$1.25	\$9,005
n for epoxy wall paint; allow	1	AL	\$2,000.00	\$2,000
eilings	949	SF	\$1.75	\$1,661
d ceiling; at apparatus bay	4,260	SF	\$1.75	\$7,455
M doors and frames	29	EA	\$125.00	\$3,625
neous exterior painting	1	LS	\$1,100.00	\$1,100
neous interior painting	8,756	SF	\$0.50	\$4,378
0 Painting Total				\$35,856
CIALTIES				
0 Specialties				
0 Visual Display Boards				
oard/Tackboard allowance	1	AL	\$500.00	\$500
0 Signage				
ouilding signage	8,756	SF	\$0.50	\$4,378
signage	1	LS	\$1,500.00	\$1,500
) Wall and Corner Guards				
guards allowance	14	EA	\$75.00	\$1,050
O Lockers				
ckers	8	EA	\$950.00	\$7,600
at apparatus bay	36	EA	\$350.00	\$12,600
ar apparatuo bay				
• •	2	EA	\$450.00	\$900
3 Fire Extinguisher Cabinets	8,756	SF	\$1.50 <u> </u>	\$13,134
3 Fire Extinguisher Cabinets nguisher cabinets				\$41,662
(building signage signage O Wall and Corner Guards guards allowance O Lockers ckers at apparatus bay 3 Fire Extinguisher Cabinets inguisher cabinets aneous specialties O Specialties Total	building signage 8,756 signage 1 O Wall and Corner Guards guards allowance 14 O Lockers ckers 8 at apparatus bay 36 O Fire Extinguisher Cabinets inguisher cabinets 2 aneous specialties 8,756	building signage signage 1 LS 0 Wall and Corner Guards guards allowance 14 EA 0 Lockers ckers 8 EA at apparatus bay 3 Fire Extinguisher Cabinets inguisher cabinets 2 EA anneous specialties 8,756 SF	building signage



	ELEMENT	QUANTITY	UNIT	UNIT RATE	COST
258	10 28 13 Toilet Accessories	4	- ^	# 050.00	#0.000
259	Bathrooms 10 28 13 Toilet Accessories Total	4	EA	\$650.00	\$2,600 \$2,600
260 261	10 26 13 Tollet Accessories Total				\$2,000
262					
263	11-EQUIPMENT				
264					
265	11 31 00 Residential Appliances				
266	Dryer	2	EA	\$1,100.00	\$2,200
267	and the second s	2	EA	\$1,100.00	\$2,200
268	Microwave	1	EA	\$350.00	\$350
269	Refrigerator	2	EA	\$1,200.00	\$2,400
270	Installation	7	EA	\$100.00	\$700
271	11 31 00 Residential Appliances Total	-			\$7,850
272	φρασιού στο στο στο στο στο στο στο στο στο στο				4 1,000
273					
274	12-FURNISHINGS				
275					
276	12 20 00 Window Treatments				
277	Manual roller shades	262	SF	\$9.00	\$2,358
278	12 20 00 Window Treatments Total				\$2,358
279					
280	12 48 13 Entrance Floor Mats				
281	Walk-off mat; allow	50	SF	\$35.00 <u> </u>	\$1,750
282	12 48 13 Entrance Floor MatsTotal				\$1,750
283					
284 285	21, 22, 23 - MECHANICAL	ı			
286	Z1, ZZ, Z3 - WECHANICAL				
287	21 00 00 Fire Protection				
288	Sprinkler coverage	8,756	SF	\$6.25	\$54,725
289	21 00 00 Fire Protection Total	2,1			\$54,725
290					¥ = ,
291	22 00 00 Plumbing				
292	Plumbing	8,756	SF	\$16.00	\$140,096
293	22 00 00 Plumbing Total				\$140,096
294					
295	23 00 00 HVAC				
296	HVAC	8,756	SF	\$42.00	\$367,752
297	23 00 00 HVAC Total				\$367,752
298					



	ELEMENT	QUANTITY	UNIT	UNIT RATE	COST
299	26-ELECTRICAL				
300					
301	26 00 00 Electrical				
302	Electrical	8,756	SF	\$50.00	\$437,800
303	26 00 00 Electrical Total				\$437,800
304					
305					
306	31-EARTHWORK				
307					
308	31 00 00 Earthwork				
309	Rough and fine grade for new slab	8,756	SF	\$1.50	\$13,134
310	Bulk excavation	486	CY	\$11.00	\$5,351
311	Gravel base	357	CY	\$30.00	\$10,710
312	Exterior strip footings:	305	LF		
313	Excavation	254	CY	\$11.00	\$2,798
314	Isolated footings:	36	EA		
315	Excavation	128	CY	\$11.00	\$1,408
316	Backfill with imported fill	198	CY	\$25.00	\$4,946
317	Perimeter drain system	425	LF	\$18.00	\$7,655
318	Soil export	869	CY	\$18.00	\$15,639
319	31 00 00 Earthwork Total				\$61,640

- COST OPINION OF PROBABLE COST



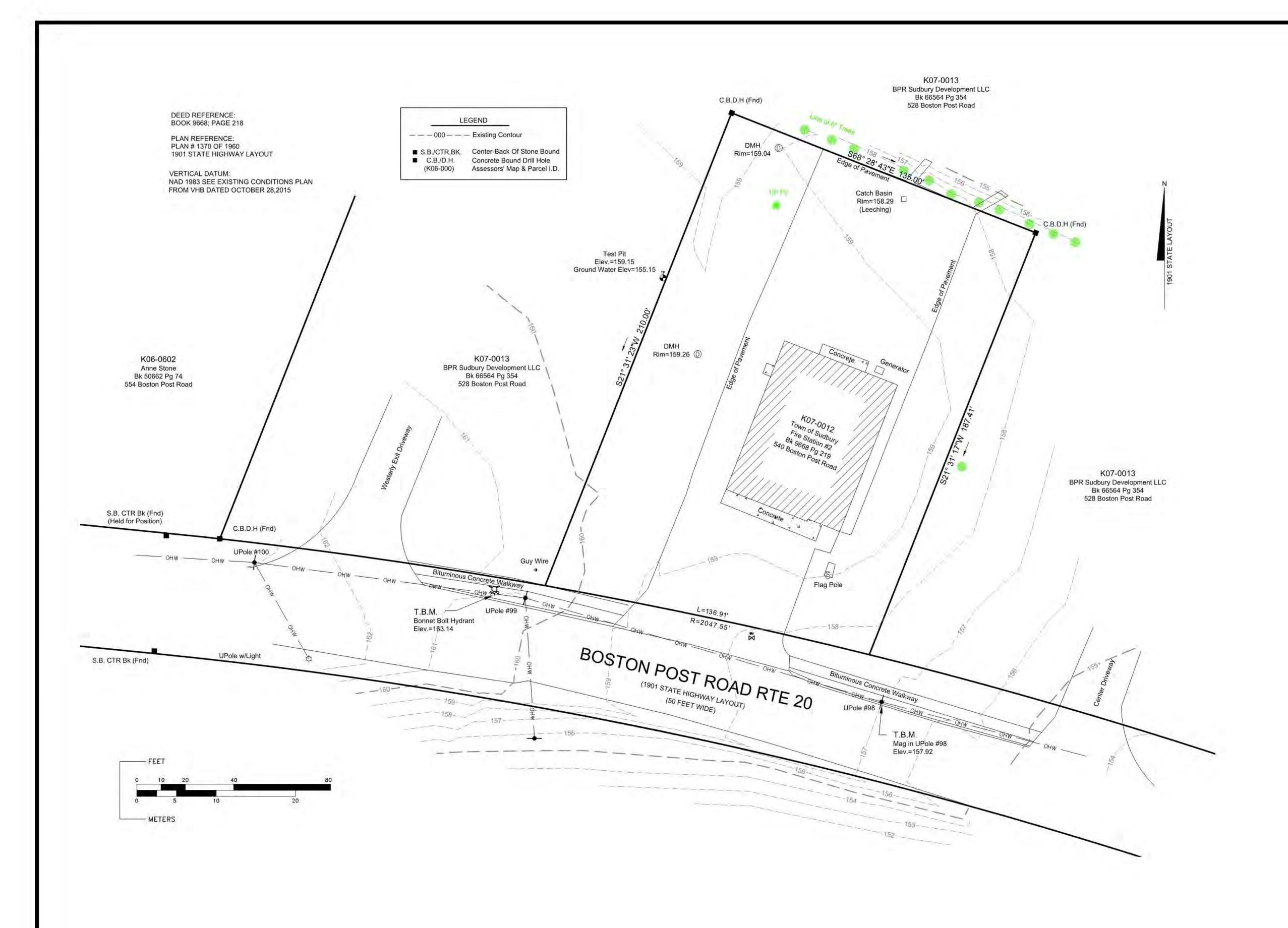


Sudbury Fire Station 2 Study

Conceptual Opinion of Probable Costs

Description			Subtotals	Total	: Comments
Construction Costs					
Building Demolition			\$12,000		
Hazmat Abatement			N.I.C.		
Sitework			\$496,800		
New Building Construction		8,760 SF	\$2,938,800		
-	S	Subtotal:	\$3,447,600	_	
Concept Level Estimating Contingency	@	10.0%	\$344,800		
Subtotal Direct Cons	Subtotal Direct Construction Costs:			_	
General Conditions & Overhead	@	8.00%	\$303,400		
Insurance	@	1.00%	\$41,000		
Bonds	@	1.00%	\$41,400		
GC Fee (Profit)	@	3.00%	\$125,300		
Permit Fee	@	1.50%	Waived		
Escalation (bid 2nd Quarter of 2017)	@	4.20%	\$180,700		
Subtotal Con	Subtotal Construction Cost:			00	
Owner's Indirect Costs					
Land Survey			\$5,000		(incorp. additional land)
Geotechnical investigation			\$7,500		
Arch.& Eng.Fees (10%)			\$448,400		
Project Management (4.25%)			\$190,600		
Firematic Equipment			\$25,000		Allowance
Furniture & Furnishings			\$70,000		\$8/SF
Communications Equipment			\$50,000		
Network & Computers			\$20,000		
Utility Backcharge			\$25,000		Allowance
Moving			\$10,000		
Bid Doc Reproduction / Miscellaneous			\$5,000		Assume OnLine Service
Legal/Advertising			\$5,000		
Material Testing			\$25,000		
Owner's Contingency (10% of all costs)			\$537,100		
Subtotal Indirect Costs:			\$1,423,6	00	
Total Project Cost:		\$5,907,8	00		

- APPENDIX EXISTING CONDITIONS PLAN

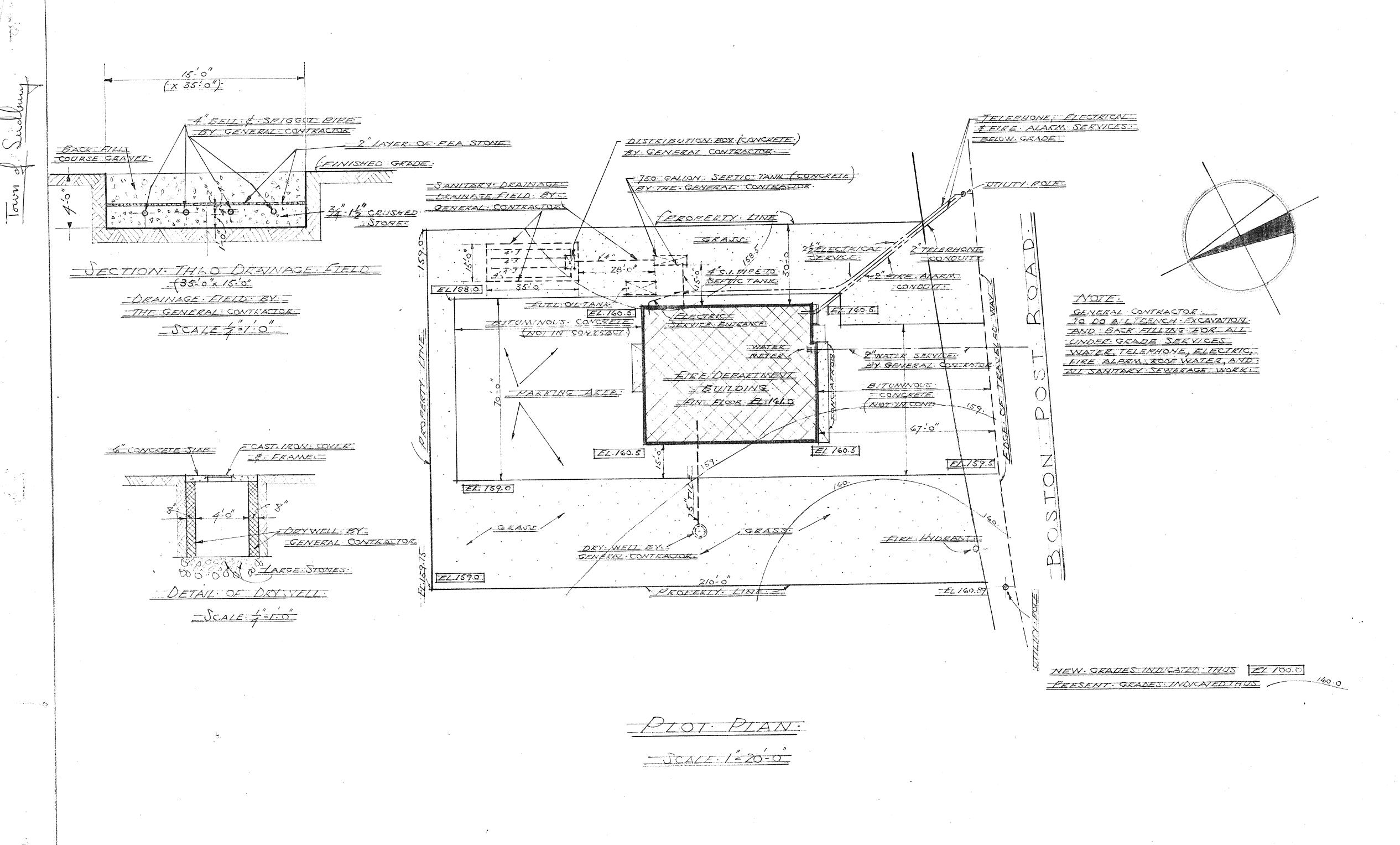




SUDBURY FIRE STATION NO. 2 540 BOSTON POST ROAD SUDBURY, MASSACHUSETTS

TOWN OF SUDBURY ENGINEERING DEPARTMENT DATE: DECEMBER 30, 2009 SCALE: 1 IN.=20 FT REV. FEBRUARY 11, 2016 NAD 1983 DATUM

APPENDIX –ORIGINAL DRAWINGS



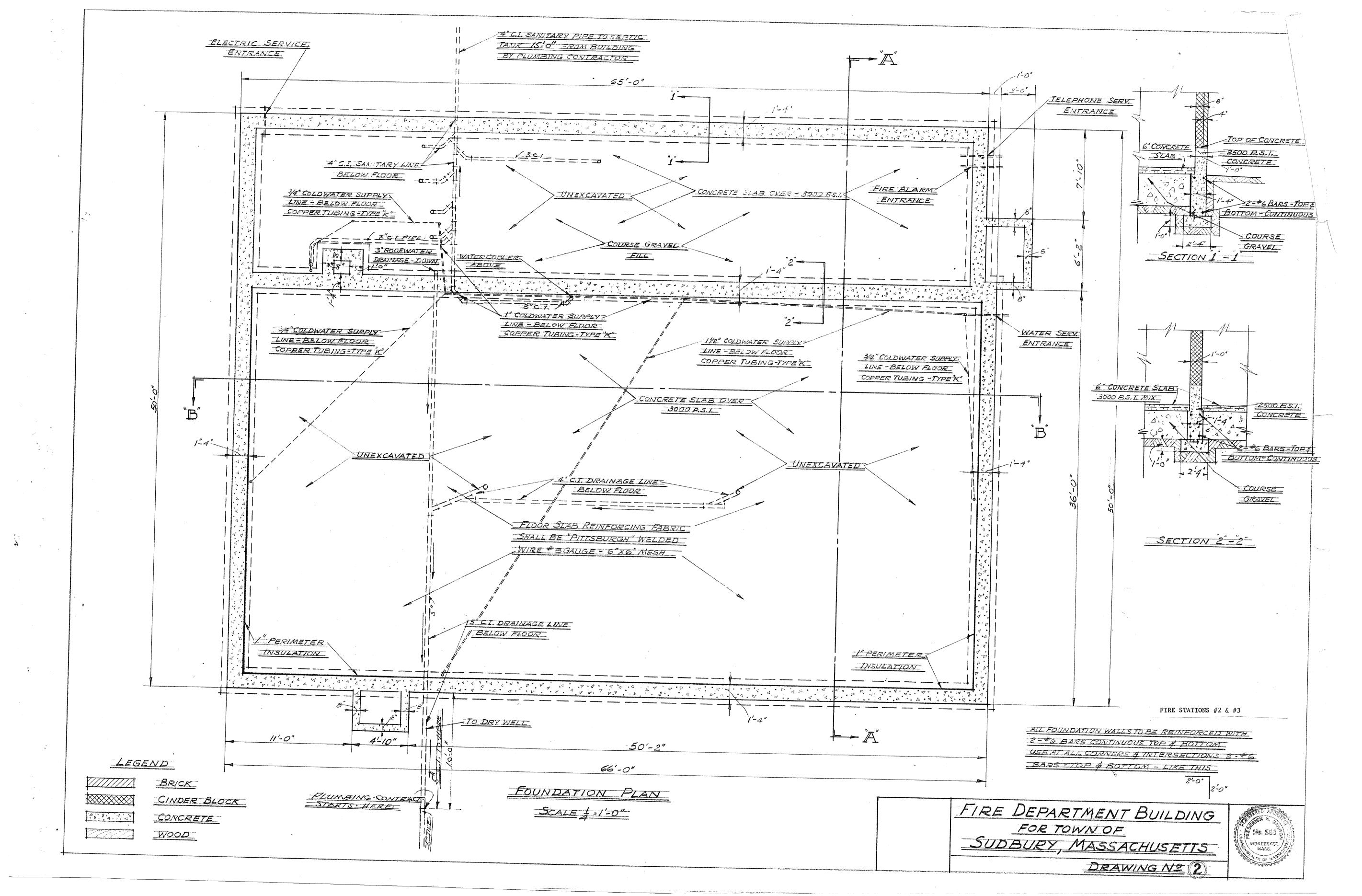
FIRE STATIONS #2 & #3

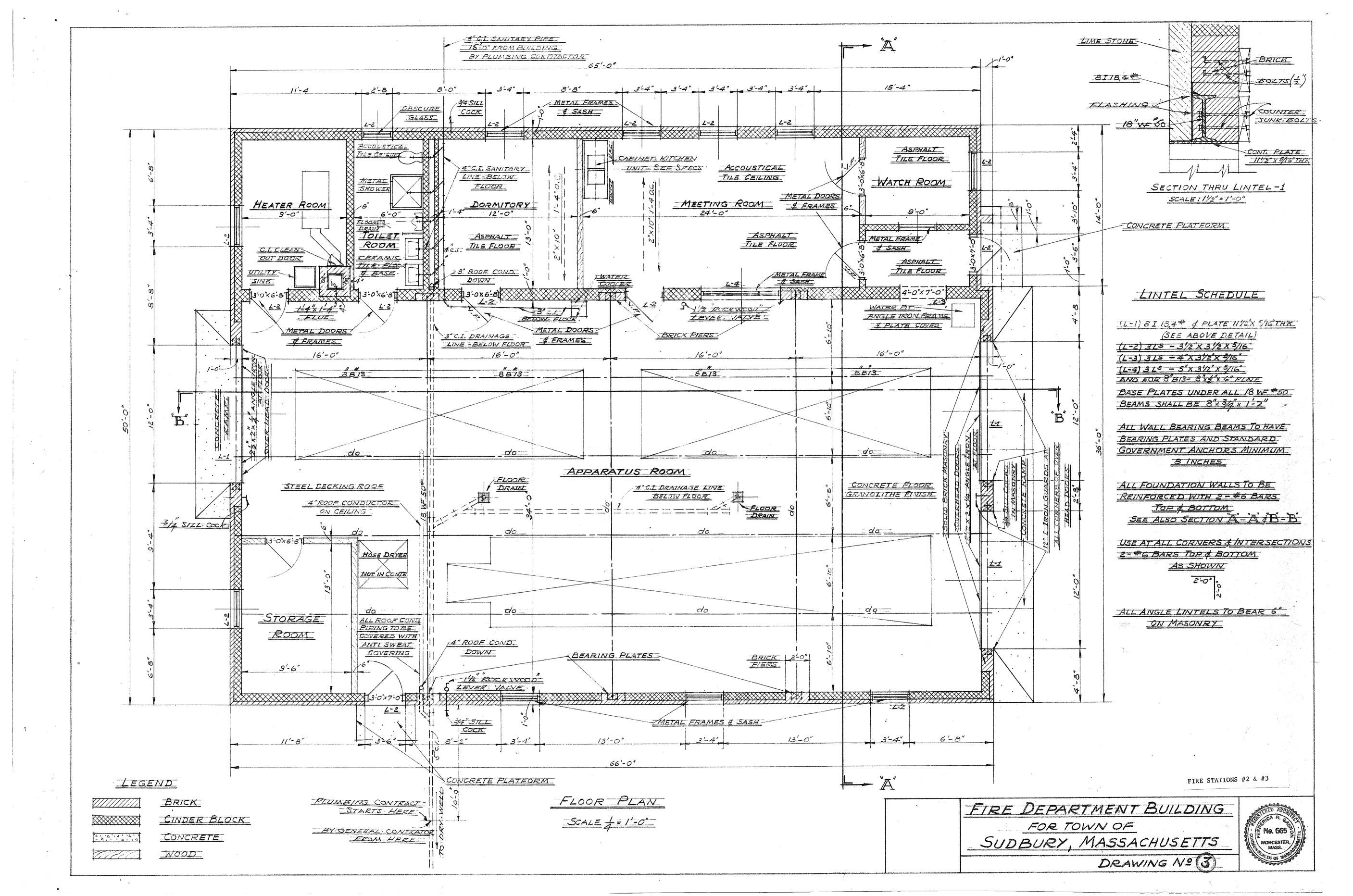
FIRE DEPARTMENT BUILDING

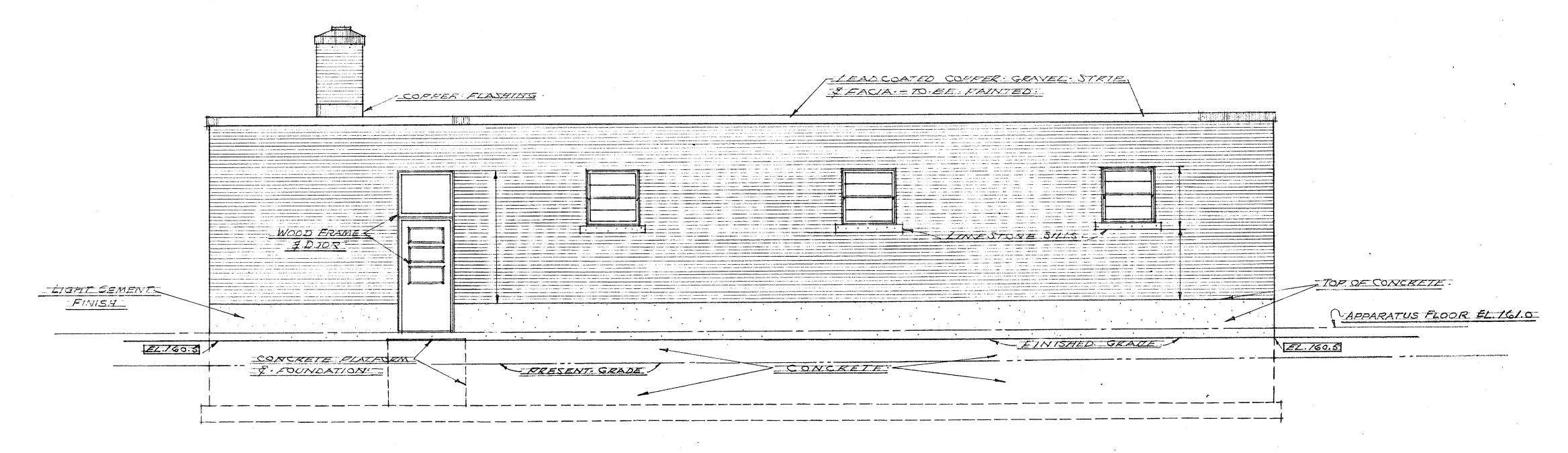
FOR TOWN OF:

SUDBURY MASSIACHUSETIS

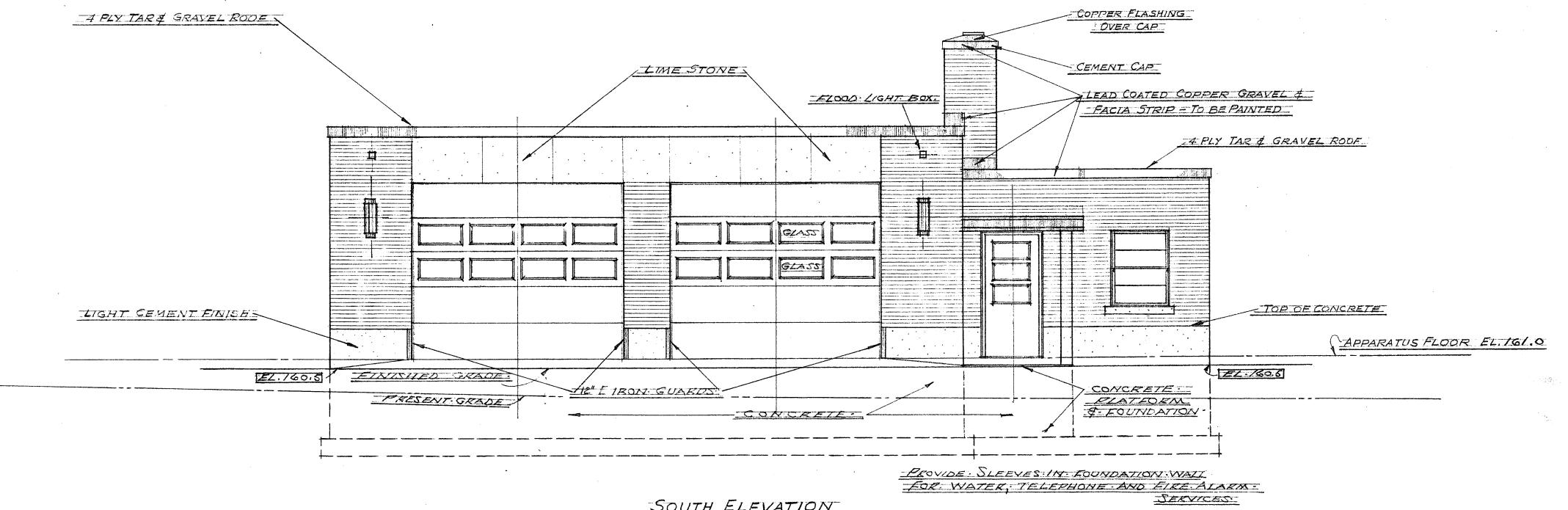
DRAWING MODE







WEST ELEVATION




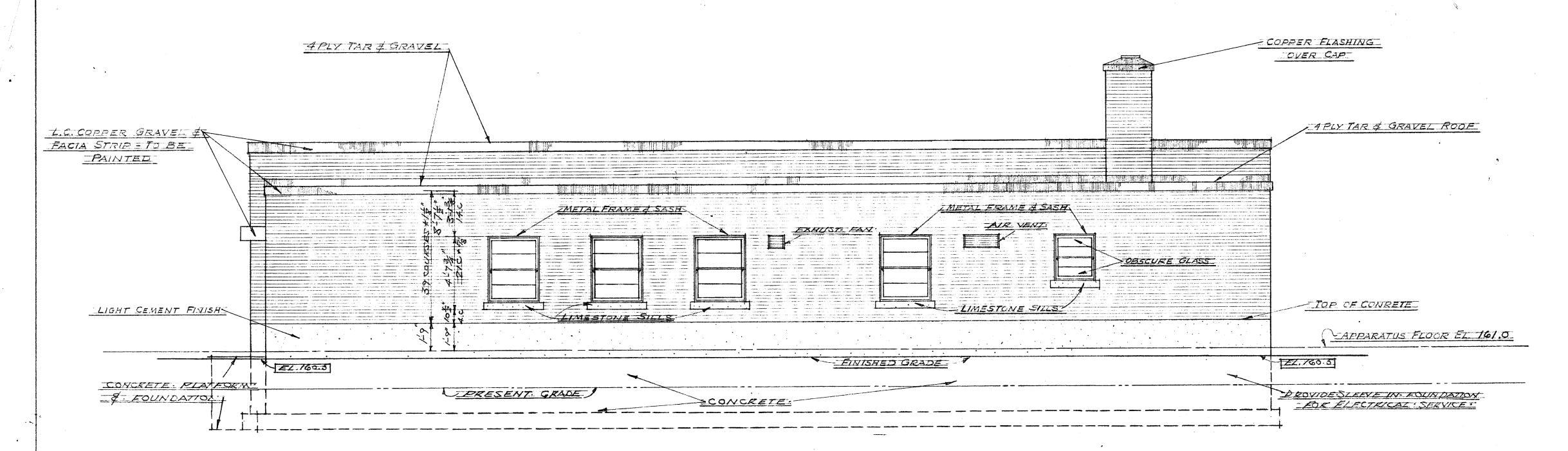
SOUTH ELEVATION

SCALE: 1/4"= 1'-0"

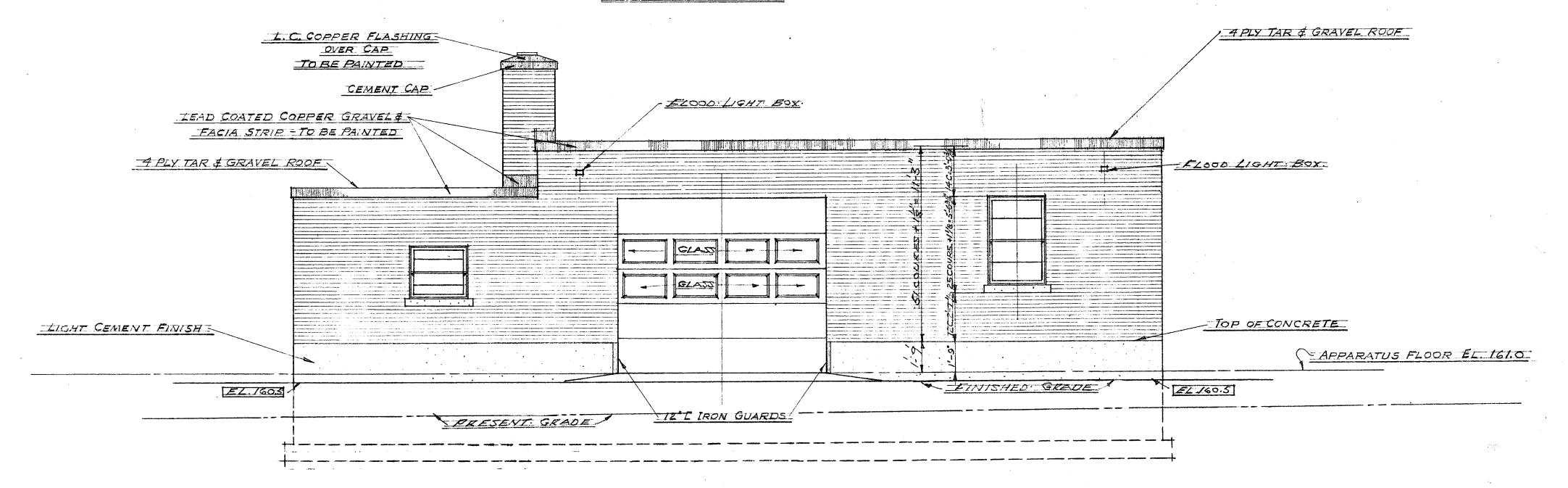
FIRE STATIONS #2 & #3

FIRE DEPARTMENT BUILDING FOR TOWN OF:
SUDBURY MASSACHUSETTS: DRAWING NO (4)





EAST ELAVATION




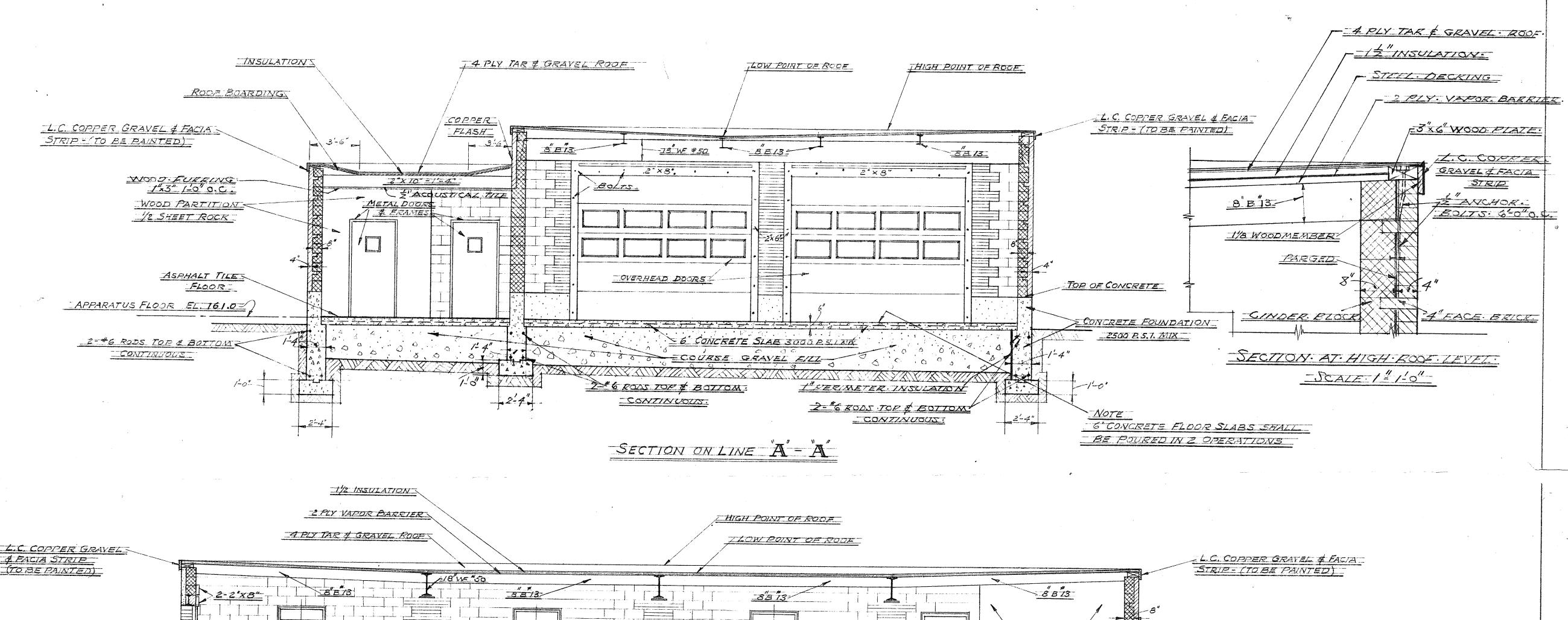
NORTH ELEVATION

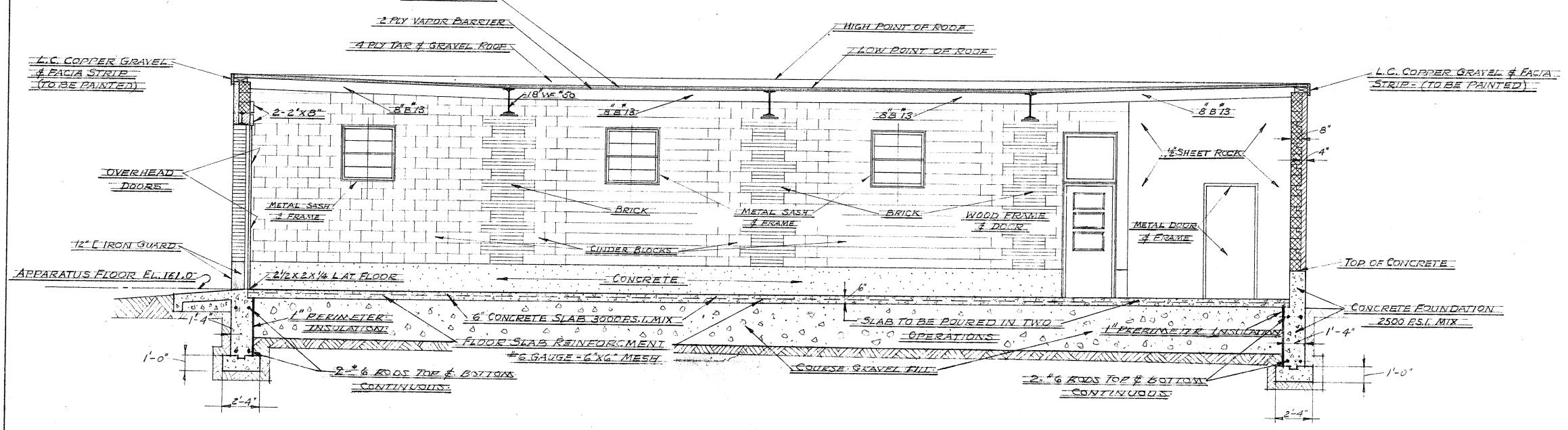
SCALE: 1/4"=1'-0"

FIRE STATIONS #2 & #3

FIRE DEPARTMENT BUILDING
FOR TOWN OF
SUDBURY, MASSACHUSETTS
DRAWING Nº (5)







LEGEND_

BRICK

CINDER BLOCK

ANNE CONCRETE

WOOD

SECTION ON LINE B"B

SCALE: 1/4 = 1'-0"


FIRE STATIONS #2 & #3

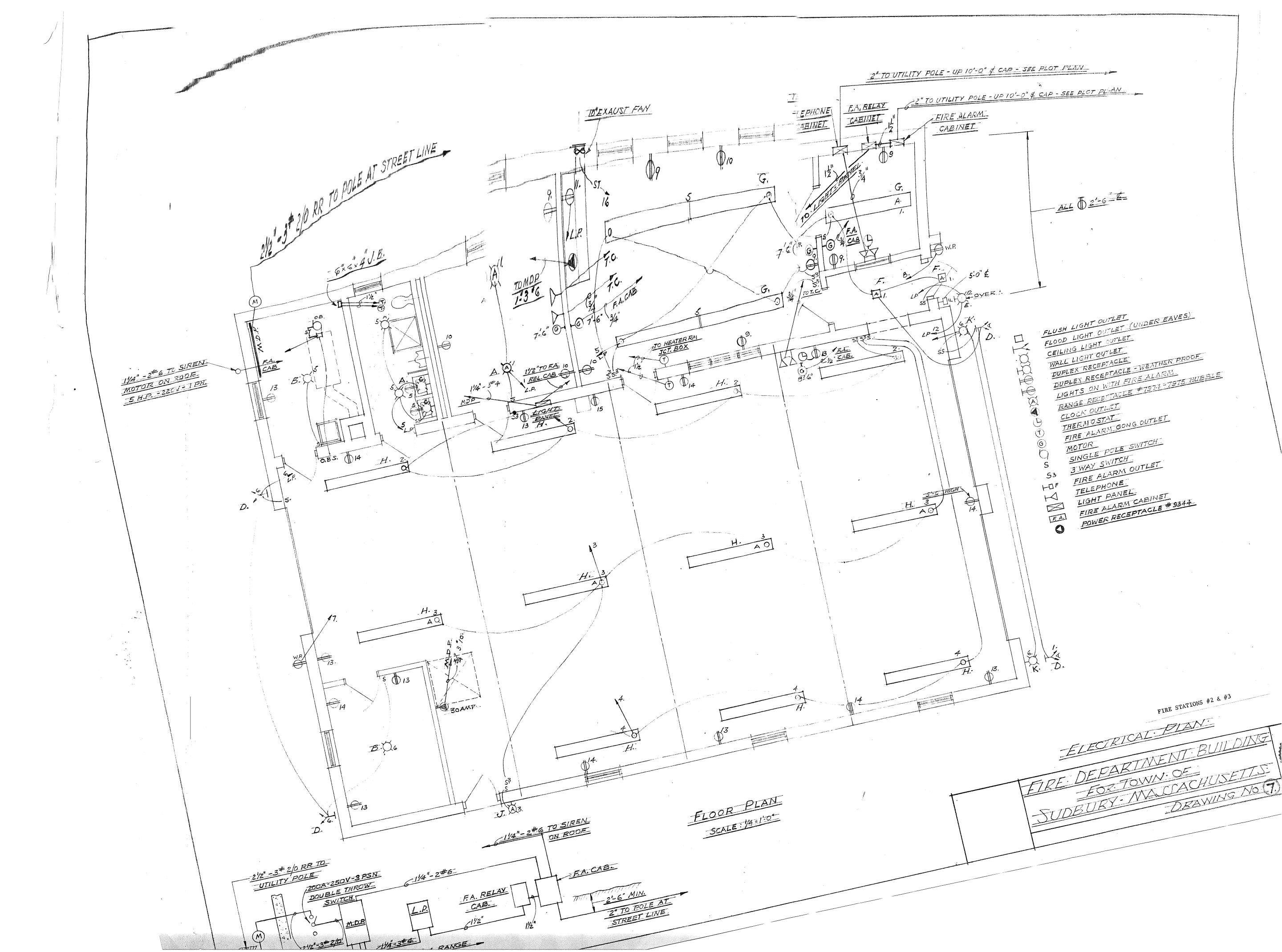
DRAWING Nº 6

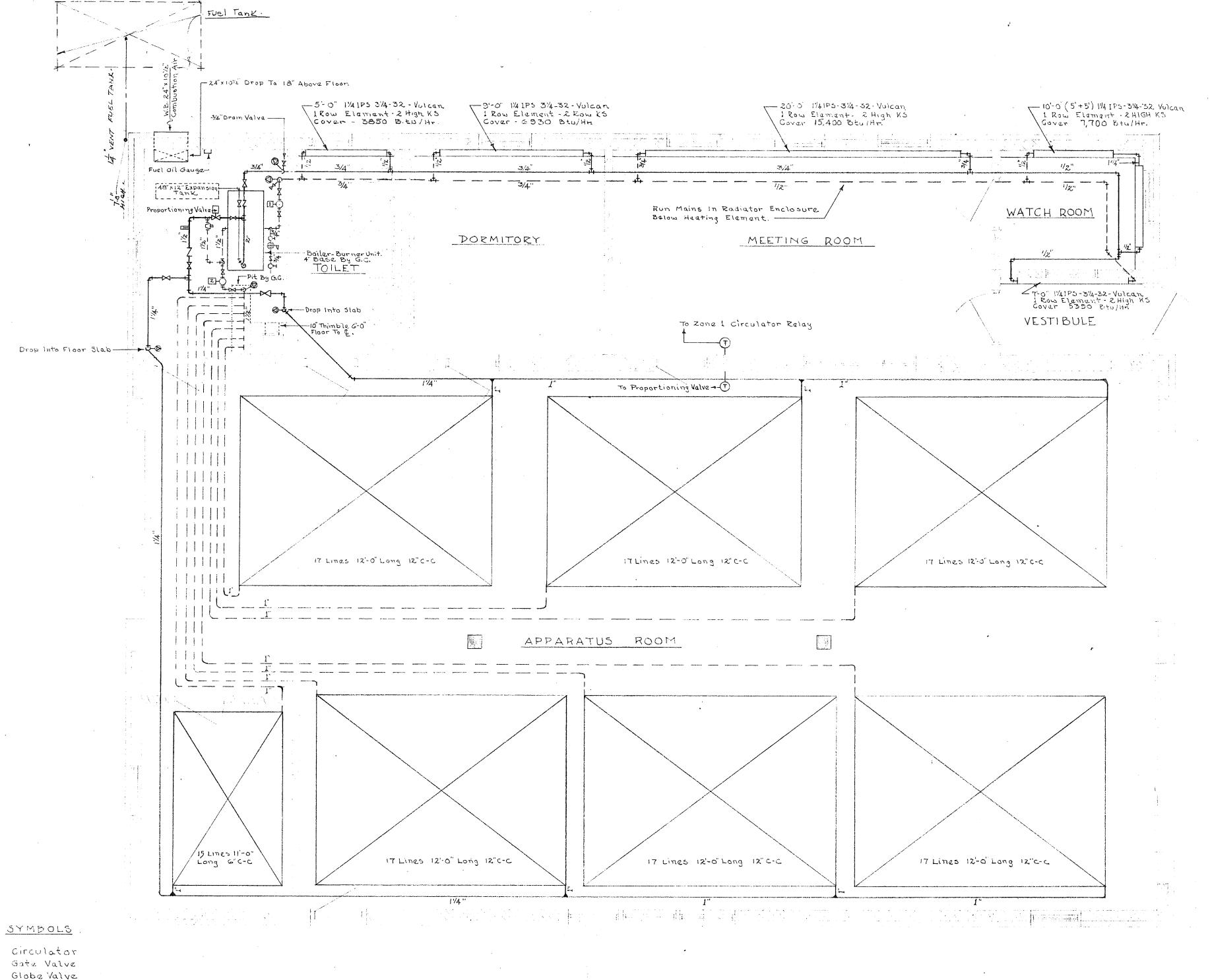
FIRE DEPARTMENT BUILDING

FOR TOWN OF

SUDBURY, MASSACHUSETTS







NOTE
All Heating Element Ratings Based
On 190°F Entering Water - 20°F Drop.
Element Lengths Called For Are Active
Fin Lengths.
Rudiant Floor Panels Fabricated og
1" Rayduct or Jolduct Steel Pipe.
Minimum Concrete Coverage Over All
Piping In Slab, 2 Inches.
All Floor Panels To be Serpentine Type.

Typical Air Eliminator Connection.

DETAIL OF TYPICAL PAMEL RETURN

Thank Supply Main

Thank Supply

Sub-Floor

Where 1/4 Mains Occur. Arrange With G.C.
To Provide Depression in Sub-Floor To
Allow For Full 2" Coverage In Final Pouring.

Girculator

Gate Valve

Globe Valve

Check Valve

Motorized Proportioning Valve

Pressure Reducing Valve


Air Eliminator

Curb Cock

Thermostat

FLOOR PLAN SCALE 151-0" FIRE STATIONS #2 & #3

HEATING PLAN



FIRE DEPARTMENT BUILDING.

FOR TOWN OF

SUDBURY MASSACHUSELIS:

DRAWING Nº (8)